

## Carta Trámite

20 de diciembre de 2021

**A:** Todos los Proveedores Contratados por First Medical Health Plan, Inc. para el Plan Vital, Región Única y Población Vital X (Virtual)

Re: Carta Normativa 21-1214-03 relacionada a la Enmienda de la Política 16-1102 del Programa Early and Periodic Screening Diagnosis and Treatment (EPSDT) - Detección, Diagnóstico y Tratamiento Periódico.

Estimado(a) Proveedor(a):

Reciba un cordial saludo de parte de First Medical Health Plan, Inc.

Adjunto a este comunicado encontrará la Carta Normativa 21-1214-03 de la Administración de Seguros de Salud de Puerto Rico (ASES).

A través de esta Carta Normativa, la ASES informa que, se revisó la Política 16-011 del *Programa Early and Periodic Screening Diagnosis and Treatment (EPSDT)*. Esta Política será efectiva a partir del 1 de enero de 2021. El propósito de revisión de la Política fue para integrar las recomendaciones de la Asociación Americana de Pediatría, *Bright Futures* y el Departamento de Salud de Puerto Rico.

Para referencia se incluyen los siguientes anejos:

- Política 16-1102 Amended 12142021
- Recommendations for Preventive Pediatric Health Care
- Birth to 36 months: Boys L Weight-for-age percentiles
- Birth to 36 months: Girls L Weight-for-age percentiles
- Birth to 36 months: Boys Head circumference-for-age and Weight-for-length percentiles
- Birth to 36 months: Girls Head circumference-for-age and Weight-for-length percentiles
- 2 to 20 years: Boys Stature Weight-for-age percentiles
- 2 to 20 years: Boys Body mass index-for-age percentiles
- 2 to 20 years: Girls Stature Weight-for-age percentiles
- 2 to 20 years: Girls Body mass index-for-age percentiles
- Itinerario de vacunación para niños y adolescentes 2021, edades 0 a 18 años
- Recommended Dental Periodicity Schedule for Pediatric Oral Health assessment, Preventive Services, and Anticipatory Guidance/ Counseling
- Periodicity of Examination, Preventive Dental Services, Anticipatory
   Guidance/Counseling, and Oral Treatment for Infants, Children, and Adolescents
- Form CMS-416 Annual EPSDT Participation Report



• Guías de Servicios Pediátricos Preventivos Rev. 2021

Le exhortamos a leer detenidamente la Carta Normativa 21-1214-03, la Política 16-1102 enmendada y los anejos que se incluyen para que se familiarice con los datos e instrucciones impartidas por la ASES.

De usted tener alguna pregunta relacionada a este comunicado y/o necesita información adicional, siéntase en la libertad de comunicarse con nuestro Centro de Servicio al Proveedor al número libre de cargos 1-844-347-7802 de lunes a viernes de 7:00 a.m. a 7:00 p.m. También, puede acceder a nuestra página electrónica <a href="www.firstmedicalvital.com">www.firstmedicalvital.com</a>

Cordialmente,

Departamento de Cumplimiento First Medical Health Plan, Inc.



14 de diciembre de 2021

## Carta Normativa 2021-1214-03

A:

Organizaciones de Manejo Coordinado de Salud (MCOs) y Proveedores

Participantes del Plan de Salud del Gobierno - Plan Vital

**ASUNTO:** 

**Programa Early and Periodic Screening Diagnosis and Treatment** 

(EPSDT) del Plan Vital

Se incluye la política de la ASES para el Programa de Detección, Diagnóstico y Tratamiento Temprano, EPSDT, por sus siglas en inglés, la cual fue revisada recientemente. La implantación de esta política revisada es efectiva a partir del **1ero de enero de 2022.** 

El propósito de revisar esta política fue para integrar las recomendaciones más recientes de Asociación Americana de Pediatría, *Bright Futures*, y el Departamento de Salud de Puerto Rico. Todas las entidades contratadas deberán armonizar los accesos a los servicios concernientes a esta población mediante sus respectivas políticas y procedimientos para cumplir con la Política de ASES sobre el Programa EPSDT. Se le requiere a cada aseguradora contratada bajo Plan Vital enviar a la ASES sus políticas EPSDT revisadas, depositándolas en el share file de Planificación (en el archivo Adhoc), no más tarde del próximo 20 de diciembre de 2021.

Entre los anejos incluimos para su referencia las hojas para gráficas de crecimiento (Growth Charts), itinerario de vacunación, recomendaciones de periodicidad para servicios preventivos pediátricos en salud general y en salud oral. Se incluye, además, la Guía de Servicios Pediátricos Preventivos, emitida por el Departamento de Salud el 10 de agosto de 2021.

Es posible que esta política requiera modificarse en cualquier momento ya que está supeditada a cambios en regulaciones federales y locales. Le recordamos a todas las aseguradoras bajo Plan Vital que deben mantener orientados a sus proveedores contratados en cuanto a lo que incluye el programa EPSDT y la política de ASES.

Esperamos su cooperación y cabal complimiento con lo aquí expuesto.

Cordialmente.

Jorge E. Galva, JD, MHA Director Ejecutivo

Anejos (15)

	Planning, Quality an	d Clinical Affairs	
Early and Periodi	Government Health Place Screening, Diagnostic a	` '	(EPSDT) Policy
Number:	Review Date:	Effective Date:	Number of Pages:
16-1102 Amended	<b>December 10, 2021</b>	January 1st, 2022	11
Approved By:  Jorge E. Galva Rodriguez, Executive Director	, JD, MHA Signature:		Date: 12/14/2021
Reference: Contract	Section 7.9, 42 CFR 441	Subpart B	

## **PURPOSE:**

The purpose of this policy is to clearly establish and define the requirements to be delegated to all MCOS participating in the GHP- Salud Vital as it is related to the compliance with the EPSDT Programs requirements for needed services as well as member's identification, notification, education, outreach, tracking and reporting. The scope also includes the provision for providers EPSDT education with service requirements, compliance, and surveillance of quality measures.

## **PROGRAM DESCRIPTION:**

EPSDT is a comprehensive child health care program of primary prevention, early diagnosis, treatment, correction, and improvement (amelioration) of physical and mental health problems for GHP-Salud Vital members under the age of 21. The purpose of EPSDT is to ensure the availability and accessibility of health care resources as well as to assist the government health plan recipients in effectively utilizing these resources. All services must be directed to prevent, treat, or ameliorate physical, mental, or developmental problems or conditions by certified providers, in sufficient amount, duration and scope on basis of medical necessity. **EPSDT services end on the last day of the beneficiary's twenty-first (21st) birthday month.** 

EPSDT focuses on continuum of care by assessing health needs, providing preventive screening, initiating needed referrals, and completing recommended medical treatment and appropriate follow up. Its services include screening, vision, dental and hearing services as well as all other medically necessary mandatory and optional services listed in the government health plan contract requirements to correct or ameliorate defects and physical and mental illness and conditions identified in an EPSDT screening.

## **SCOPE:**

EPSDT consist of screening services in accordance with the periodicity requirements of Title 42 of the Code of Federal Regulations (42 CFR 441.58), preventive, diagnostic, treatment and rehabilitative services. The Program include, but is not limited to, coverage of inpatient and outpatient services, laboratory and x-ray, physician services, medications, dental, rehabilitative therapy, behavioral health, medical supplies and prosthetic devices as defined below in accordance to the Government Health Plan (GHP-Salud Vital) contract with MCOs. However, EPSDT services do not include services that are experimental, that are solely for cosmetic purposes or that are not cost effective when compared to other interventions.

A well child visit is synonymous with an EPSDT visit and includes all screenings and services described in the ESPDT Schedules (Appendix 1). The EPSDT Periodicity Schedule is based on recommendations by the guidelines of the American Academy of Pediatrics and are intended to meet reasonable and prevailing standards of medical practice and specifies screening services at each stage of the child's life. This schedule is offered to all PCP providers to document all age specific, required information related to EPSDT screenings and visits. PCP providers must ensure that members receive required health screenings in compliance with this schedule. The service intervals represent minimum requirements, and any services determined by a primary care provider to be medically necessary must be provided, regardless of the interval. The requirements and reporting forms for an EPSDT screening service are described in another section of this Policy.

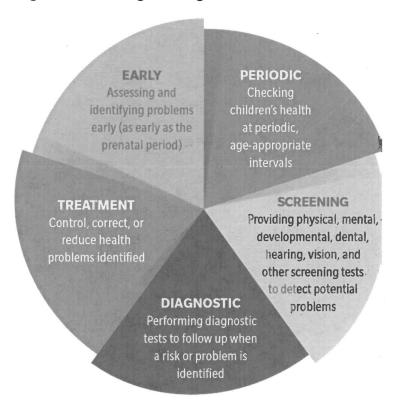
## **DEFINITIONS:**

## Early and Periodic Screening, Diagnosis, and Treatment (EPSDT)

- 1. Early is assessing health care in early life so that potential disease and disabilities can be prevented or detected in their preliminary states when they are most effectively treated. In the case of a child already enrolled in the GHP, it means assessing as early as possible in the child's life, or as soon after the member's eligibility for the services has been established.
- 2. **Periodic** is assessing a child's health at regular, recommended intervals in the child's life to assure continued healthy development.
- 3. Screening is the use of tests and procedures to determine if children being examined have conditions warranting closer medical or dental attention. As such, prior authorization (PA) may not be required for any EPSDT screening services. When a screening examination indicates the need for further evaluation of a child's health, the child should be referred for diagnosis without delay. For the EPSDT program, screening and diagnosis are not synonymous.
- **4. Diagnostic** means the determination of the nature or cause of a condition, illness, or injury through the combined use of health history, physical, developmental, and psychological examination, laboratory, test, X-rays, when appropriate.

5. **Treatment** is the provision of services needed to control, correct or lessen health problems.

The affirmative obligation to connect children with necessary treatment makes EPSDT different from Medicaid for adults. As described by CMS, EPSDT's goal is to assure that individual children get the health care they need when they need it – the right care to the right child at the right time in the right setting.



## **REQUIREMENTS:**

Comprehensive periodic screenings must be performed by a clinician according to the time frames identified in the EPSDT (Early and Periodic Screening, Diagnostic and Treatment) Periodicity Schedule (Appendix 1) and inter periodic screenings as appropriate for each member age group.

PMG's and PCP's must implement processes to ensure age-appropriate screening and care coordination when member needs are identified. Providers are encouraged to utilize the GHP-Salud Vital approved standard developmental screening tools and charts, and complete training in the use of those tools. MCOs are required by ASES to establish monitoring processes for PMG's and PCP's providers and implement interventions for those not on-compliance.

<sup>&</sup>lt;sup>1</sup> California Children's Trust, http://cachildrenstrust.org/National Health Law Program; http://www.healthlaw.org/National Center for Youth Law http://www.youthlaw.org/: Meeting The Moment 2020

EPSDT screenings and services must include the following:

- 1. A comprehensive health and developmental history including assessment of both physical and mental development, including substance abuse disorders.
- 2. Growth and development screening which includes physical, nutritional and behavioral health assessments (See Appendix 2A 2D, Body Mass Index Charts).
- 3. Measurements (height, weight, body mass index; including head circumference for infants).
- 4. A comprehensive unclothed physical examination.
- 5. Appropriate immunizations according to age, health history and the guidance issued by the Advisory Committee on Immunization Practices (ACIP).
- 6. Laboratory testing, including blood lead screening assessment and serum blood lead testing, appropriate to age and identified risk factors. Anemia testing and diagnostic testing for sickle cell trait if a child has not been previously tested with sickle cell preparation or a hemoglobin solubility test.
- 7. Health education according to age group will be provided including the anticipatory guidance for the child and caregiver.
- 8. Periodical Vision screening with diagnosis and treatment services for visual defects, including eyeglasses.
- 9. Tuberculosis testing; as applicable.
- 10. Periodical Hearing screening including diagnostics and treatment services including devices for communication augmentation and cochlear implants.
- 11. Appropriate oral health screening, intended to maintain oral health and to identify oral pathology, including tooth decay and/or oral lesions, conducted by the primary care physician and dental specialists. Services will also include dental emergency services for pain relief, infection treatment, and tooth restoration.

## **EPSDT SERVICE DESCRIPTION:**

EPSDT services must be provided according to community standards of practice and the EPSDT Periodicity Schedule (See Appendix 1). The Contractors (MCOs), through its subcontracted healthcare providers, are responsible for delivering the services as described in this policy. The healthcare providers must also adhere to the following specific standards and requirements:

- 1. **Preventive visit-** A periodic preventive comprehensive health and developmental history including assessment of both physical and mental development. All elements of medical history, physical exam, developmental measurements, preventive laboratories, autism, and depression screening needs to be done according to member age and risk factors. Appointments according to schedule (Appendix 1) should be done and tracking system to assure compliance must be in place. However, newly enrollees under CHIP eligible children should be seen within the first 90 days in the ambulatory setting and within the first 24 hours in the hospital setting.
- 2- **Immunization** Includes all child and adolescent immunizations as specified in the PR Department of Health Immunization Schedule. All appropriate immunizations must be provided to establish and maintain up-to-date immunization for each EPSDT member (See Appendix 3 for schedule). PMG's and PCP must coordinate with the PR Department of Health Services Vaccines

for Children program in the delivery of immunization services. Immunizations must be provided according to the Advisory Committee on immunization Practices (ACIP).

The vaccines themselves are provided for by the Department of Health Immunization Program throughout their recognized and certified vaccination centers. MCOs will cover the cost related to vaccine administration, under the fee schedule established by the ASES contract to all MCOs. Vaccine for Non-Federal Medicaid member will be covered by the MCOs.

- 3. **Vision Screening** Eye examinations as appropriate to age according to the EPSDT Periodicity Schedule and medically necessary diagnosis and treatment for defects in vision including one pair of eyeglasses every 24 month (two years). In special circumstances replacement of eyeglasses could be approved with preauthorization before the two-year benefit limit.
- 4. **Blood Lead Screening** A blood lead screening risk assessment must be completed at each EPSDT visit at twelve (12) and twenty-four (24) age. Children between twenty-four (24) and seventy-two (72) months of age (up to 6 years of age) should receive a blood lead screening test if there is no record of a previous blood test.

PMG's and PCP's must implement protocols for:

- a. Care coordination for members with elevated blood lead levels to ensure timely follow-up and retesting.
- b. Coordination and transitioning of a child who has an elevated blood level to another specialist provider, as necessary.
- 5. **Tuberculosis Screening** PMG's and PCP's must implement protocols for care and coordination of members who received TB testing to ensure timely reading of the TB skin test and treatment if medically necessary. Children at increased risk of tuberculosis (TB) include those who have contact with persons:
  - a. Confirmed or suspected as having TB
  - b. In jail or prison during the last five years.
  - c. Living in a household with an H|V-infected person or the child is infected with HIV.
  - d. Traveling/emigrating from or having significant contact with persons indigenous to endemic countries.
- 6. **Hearing Screening** Including:
  - a. Each hospital or birthing center screens all newborns using a physiological hearing screening method as early as clinically possible prior to initial discharge. When there is an indication that a newborn or infant may have a hearing loss or congenital disorder, the family is referred to the Pediatric Health provider/ center for appropriate assessment and early intervention.
  - b. Hearing screening evaluation according to age with appropriate referral to establish a diagnosis and necessary treatment to improve any auditory deficit that can interfere with appropriate communication with normal language development or delays in learning and social development. Hearing aids will be covered by the PSG, cochlear

implants will be coordinated through the Puerto Rico Health Department Catastrophic Funds

- Nutritional Assessment Nutritional assessment is conducted to assist EPSDT members whose health status may improve with nutrition intervention. The MCOs coordinate with the WIC Program, available to all federally qualified Medicaid participants, to get an initial comprehensive nutritional evaluation, as well as a nutritional follow-up and assistance until a child reaches 5 years of age. PMG's and PCPs are required to provide the required formulary and assessments necessary for initiation in the WIC Program to those children that requires special nutrition and supplements assistance. Also, assessment of nutritional status will be provided by the primary care provider (PCP) as part of the EPSDT screenings specified in the Periodicity Schedule (Appendix 1) and on an inter-periodic basis, as determined necessary by the member's PCP. It also covers nutritional assessments provided by a registered dietitian when ordered by the member's PCP and contracted by the MCOs. This includes EPSDT eligible members who are under or overweight. Prior authorization (PA) is not required when the assessment is ordered by the PCP.
- 8- **Dental and Oral Health Services** As soon as the eruption of the first tooth and no later than 12 months of age, a dental evaluation must be done by a certified dentist or dental hygienist, working under the supervision of a certified dentist. The screening is intended to prevent dental problems or to identify gross dental or oral lesions. Providers must comply with the Preventive Dental Periodicity Schedule (Appendix 4A 4B). Other dental services may be covered in accordance to plan benefits and medical necessity.

For best practices recommendations we shall follow American Academy of Pediatric Dentistry: Periodicity of examination, preventive dental services, anticipatory guidance/counseling, and oral treatment for infants, children, and adolescents. *The Reference Manual of Pediatric Dentistry*. *Chicago, Ill.: American Academy of Pediatric Dentistry*; 2020:232-42.

- 9. **Health Education and Anticipatory Guidance** MCOs, the PMG's, contracted PCP's, and other health providers must offer anticipatory guidance and health education for both the children and the caregivers in the following topics:
  - Breast feeding
  - Car Seat Safety
  - Smoke free environment
  - Accidents and injuries preventions
  - UV protection
  - Physical Activity
  - Healthy Diet
  - Prevention of STDs and HIV
  - Clinical oral examination
  - Caries risk assessment
  - Dental radiographic assessment
  - Prophylaxis and topical fluoride

- Fluoride supplementation
- 10. **Mental Health and Substance Use Services** Treatment for mental health and substance use are available for early detection, and to provide early referral for diagnosis and treatment. Screening tools are used to detected autism, substance and alcohol abuse on adolescents and caregivers. Psychiatric and psychological treatment will be provided according to medical needs, in individualized or family therapies interventions. Inpatient mental health and substance abuse, mental health partial ambulatory, and counseling services will be available as medically necessary.

## The recommended timing is:

- Developmental screening at 9 months, 18 months, and 30 months of age
- Autism spectrum disorder screening at 18 months and 24 months of age
- Developmental surveillance at nearly every interval from newborn to age 21
- Psychosocial/behavioral assessment at every interval from newborn to age 21
- Tobacco, alcohol, or drug use assessment at every interval from age 12 to 21
- Depression screening at every interval from age 12 to 21
- Maternal depression screening at several points during the infancy stage42
- 11. **Medically Necessary Therapies** Medically necessary therapies are covered and includes physical therapy, occupational therapy, speech therapy necessary to correct or ameliorate physical defects, mental illnesses and other conditions discovered during the screening services.
- 12. Coordination with other State Agencies Coordinations with other state agencies are done to assure adequate referral and service feedback. Service referral are done to WIC program for nutritional evaluations and provision of special nutritional requirement according to established diagnosis. Referrals to Early Head Start programs, are coordinated to assure that children with special needs or developmental gaps could receive the appropriate early intervention services for the identified problem. In Puerto Rico, the community agency "Fondos Unidos" aid children with developmental and special needs. Appropriate referral for such services is coordinated with the GHP- Salud Vital medical providers or MCOs case managers. The Puerto Rico Department of Health also provide services through the Early Interventions Programs available throughout the island.

<sup>&</sup>lt;sup>2</sup> While federal law does not prescribe a specific periodicity schedule, CMS has highlighted, and most states have adopted, the American Academy of Pediatrics Bright Future Schedule (AAP/Bright Futures). The schedule (AAP/Bright Futures) provides recommendations for a series of screenings, assessments, and procedures at various stages of childhood (prenatal, infancy, early childhood, middle childhood, and adolescence through age 21) across several domains. In the "developmental/behavioral health" domain, AAP/Bright Futures recommends what is described above.

- 13- **Transportation Services** None-emergency transportation to promote access to needed preventive, diagnosis and treatment services are provided by the Medicaid office under the Puerto Rico Health department. The MCOs' Case Managers also identify other community resources, such as municipal government offices, to provide non-emergency transportation to EPSDT population to access medical or preventive services.
- 14- Language Access and Culturally Appropriate Services In most instances, GHP-Salud Vital population receives services with health professionals that are fully bilingual, Spanish and English. All participants enrolled, and caregivers should be able to choose a provider that fully understands and communicates the medically necessary instructions, education, and orientation effectively on both languages, English and Spanish. Physicians need to be trained to provide culturally and linguistically appropriate services, taking in account cultural beliefs, languages barriers or limitations and ethnic diversity.
- 15- **Family Planning Services-** Family planning services will be provided to sexually active adolescents on childbearing age. Those services include orientation and education on pregnancy and sexually transmitted diseases prevention. Access to contraceptive methods is available under the Family Planning Program established in all MCOs.
- 16. Other services Case management service is available through the MCOs' Case Management Programs, where all children with special needs undergo a special registration according to the identified medical diagnosis. The registry will provide access to necessary care, without the need of a PCP's referral, from specialized providers, clinics, surgical and medical procedure, laboratories, and all necessary tests as well as medication treatment.
- 17. **Medical Supplies**, including diabetes test strips, when medically necessary, for children and youth under age 21.
- 18. **Organ transplants** are not covered by the current benefits for the GHP- Salud Vital enrollees, except for corneal, bone and skin transplants. When such services are necessary, the MCO case management team coordinates with the Puerto Rico Health Department to access services through the Catastrophic Funds. Those catastrophic Funds are identified to cover services not currently under the scope of benefits of the GHP- Salud Vital but that could be clinically necessary, such as organ transplants, services out of Puerto Rico including any United State territory, medical equipment—such as adapted car seats and nutritional supplements to compliment dietary restrictions for special conditions.
- 19. **Services Provided on Schools, Community base care** MCOs are required to identify and develop necessary services coordination with all regional Community Base and School Services available to assist, complement or to provide clinical services to the EPSDT population. Current Community Base Primary Centers, or federally qualify and sponsor centers such as 330 329 and HIV treatment Center are required to be part of the contracted MCOS provider network.
- 20.- Member Education, Identification and Tracking All MCOS will provide EPSDT members education on preventive periodicity schedules including immunization,

- preventive tests, members benefit, preventive services access and referrals, transportations services when needed, appointment system with outreach, tracking activities and policies.
- 21. **Providers Education, Compliance and Quality Measures** All MCOS will educate the PCPs providers on EPSDT policies and procedures, periodicity schedules, EPSDT benefits, preventive and evidence base practices and services guidelines, EPSDT member identification, outreach and tracking activities and policies. Quality measures and understanding and tracking of HEDIS applicable parameters should also be provided.
- 22. **Reporting system** On a quarterly basis, MCOs should report to ASES all activities done to comply with the EPSDT members; at least meeting the requirements on EPSDT report to CMS (Appendix 5). MCOs should perform random audits of EPSDT on PCPs' medical records and should report in terms of compliance percentage on such required elements. Those quality elements should be part of the physicians' incentive programs. The reports should include results of outreach and tracking activities designed to comply with the adequate standards of ESPDT member's access to care.
- 23. **Telemedicine** the Centers for Medicare & Medicaid Services (CMS) has broadened access to Medicare telehealth services so that beneficiaries can receive a wider range of services from their doctors without having to travel to a healthcare facility. These policy changes build on the regulatory flexibilities granted under the President's emergency declaration. CMS is expanding this benefit on a temporary and emergency basis under the 1135 waiver authority and Coronavirus Preparedness and Response Supplemental Appropriations Act. The benefits are part of the broader effort by CMS and the White House Task Force to ensure that all Americans particularly those at high-risk of complications from the virus that causes the disease COVID-19 are aware of easy-to-use, accessible benefits that can help keep them healthy while helping to contain the community spread of this virus.
  - During the Public health emergency, recognize Preventive Medicine Services (PMS) CPT codes (99381-99385, 99391-99395) as eligible for telemedicine and pay with parity to in-person visits, keeping with current PMS payment policies.
  - As all children should ideally receive all comprehensive components of the PMS visit, the American Academy of Pediatrics strongly recommends a second (in-person) visit, wherever and whenever feasible, to complete components that were not able to be accomplished during the telemedicine PMS visit. Payment for this second visit will be included (bundled) in the initial full PMS payment.
  - These visits are considered the same as in-person visits and are paid at the same rate as regular, in-person visits.
  - 99421: Online digital evaluation and management service, for an established patient, for up to 7 days, cumulative time during the 7 days; 5–10 minutes

- 99422: Online digital evaluation and management service, for an established patient, for up to 7 days cumulative time during the 7 days; 11-20 minutes
- 99423: Online digital evaluation and management service, for an established patient, for up to 7 days, cumulative time during the 7 days; 21 or more minutes.
- The provider must use an interactive audio and video telecommunications system that permits real-time communication between the distant site and the patient at home.
- 99423: Online digital evaluation and management service, for an established patient, for up to 7 days, cumulative time during the 7 days; 21 or more minutes.
- The provider must use an interactive audio and video telecommunications system that permits real-time communication between the distant site and the patient at home.

**Reviews and Approvals** 

Up Date	Section Review	Modification and Reason
April 7, 2016	EPSDT SERVICES DESCRIPTION Vision Screening (Item 3)	Periodicity for eyeglasses coverage is corrected from "one year" to "every 24 months" in accordance to the State Plan (SPA)
May 8, 2019	HEADER Page 1	Substituted Compliance and Clinical Affairs with "Planning, Quality, and Clinical Affairs"
		Substituted Government Health Plan –(GHP) with "Government Health Plan (GHP) – Salud Vital" to bring document up to date with current Puerto Rico Government's Health Plan name: Salud Vital.  Included current ASES approver, Angela Avila Marrero, Executive Director
	OVERALL DOCUMENT	Substitute <i>GHP</i> with <i>GHP-Salud Vital</i> to bring document up to date with current Puerto Rico Government's Health Plan name: Salud Vital and page numbering was added.
May 14, 2019	EPSDT SERVICES DESCRIPTION  Nutritional Assessment (Item 7)  Dental and Oral Health Services (Item 8)  Health Education and Anticipatory Guidance (Item 9)  Mental Health and Substance Use Services (Item 10)  Coordination with other State Agencies (Item 12)  Transportation Services (Item 13)  Language Access and Culturally (Item 14)  Appropriate Services (Item 15)  Family Planning Services (Item 16)  Organ transplants (Item 17)  Reporting system (Item 18)	Various corrections and reviews performed on spelling, punctuation, and grammar for clarity.

May 14, 2019	APPENDIX-1	
Way 14, 2019	Periodicity Schedule Bright Future_2019  APPENDIX-3	Updated to most recent guidelines.
	Vaccination Schedule PRDOH.2018	
Sept 7,2021	PROGRAM DESCRIPTION	Added for clarity: EPSDT services end on the last day of the beneficiary's twenty-first (21st) birthday month.
Sept 7,2021	DEFINITIONS  Early Periodic Screening Diagnostic Treatment -Diagram	Review and edited for clarity and alignment with CMS. Also, a diagram was included with shortened definitions.
Dec 10,2021	EPSDT SERVICE DESCRIPTION	
	Dental and Oral Health Services	AAP best practices reference was included.
	Mental Health and Substance Use Services	Recommended screening timings recommended by AAP/Bright Futures was included.
	Telemedicine	Policy changes on services based on regulatory flexibilities granted under the President's emergency declaration due COVID-19 pandemic was added.
	APPENDIX-1 Periodicity Schedule Bright Future_2021 APPENDIX-3 Vaccination Schedule PRDOH.2021	Updated to most recent guidelines.
	APPENDIX 4A bp_dental_period_schedule	
	APPENDIX 4B  Examination_Prevention_ Guidance_Counseling_Treatment	Added to reflect most recent guidelines.



## **Guías de Servicios Pediátricos Preventivos**Revisada 2021

Aprobada por

Carlos R. Mellado López, MD Secretario

Departamento de Salud

10 de <u>agosto</u> de <u>2021</u>

El Departamento de Salud establece las Guías de Servicios Pediátricos Preventivos con el propósito de promover las mejores prácticas al brindar servicios médicos a la población pediátrica. Las guías proveen recomendaciones para que toda persona de 21 años o menos reciba evaluaciones médicas que provean la oportunidad para identificar y diagnosticar tempranamente aquellas condiciones físicas, mentales y conductuales que requieren una pronta atención y en cumplimiento con los requisitos de EPSDT del Centro de Servicios para Medicaid. El contenido de las guías se desarrolló con recomendaciones por un panel de expertos, recomendaciones actualizadas de *Bright Futures Guidelines for Health Supervision of Infants, Children and Adolescents*, publicado por la Academia Americana de Pediatría (versión marzo 2021), y de *United States Preventive Task Force*.

## Interpretación de Guías de Servicios Pediátricos Preventivos

Las Guías de Servicios Pediátricos Preventivos están divididas en cuatro etapas:

- Infancia de 0 a 9 meses
- Niñez Temprana de 12 a 48 meses
- Niñez de 5 a 10 años
- Jóvenes de 11 a 21 años

En cada etapa el esquema incluye las edades a las cuales se debe ofrecer una visita preventiva, y un listado de evaluaciones, cernimientos y/o pruebas de laboratorios universales, las cuales se recomiendan se administren a toda la población pediátrica en las edades indicadas por el símbolo ✓. En el listado se enfatizan áreas específicas a explorar en el historial y examen físico, temas a enfatizar durante la orientación anticipatoria, cernimientos recomendados a utilizar para completar la evaluación y acciones a tomar relevantes a los resultados, durante la visita médica.

Cada etapa presenta un listado de evaluaciones, cernimientos y/o pruebas de laboratorios selectivas, pruebas o acciones a tomar por el profesional de la salud justificado por el juicio clínico y los hallazgos de riesgo en las evaluaciones (historial, examen físico y/o cernimientos) indicando las edades correspondientes por el símbolo 🗹

Universal Infancia	Acción	Visita Prenatal	Recién Nacido	3 a 5 días	1 mes	2 m	4 m	6 m	9 m
Historial y examen físico	En visita prenatal historial familiar y de embarazo		✓	1	<b>V</b>	✓	✓	<b>✓</b>	<b>✓</b>
Medidas: peso (kg), largo (cm), Circunferencia de cabeza (cm)	Clasificar y evaluar percentil en gráfica		✓	1	1	<b>\</b>	1	1	1
Vigilancia, desarrollo y evaluación de conducta y condición psicosocial	Observación clínica e historial, atención a los determinantes sociales, trauma, seguridad alimentaria		✓	1	✓	1	1	1	1
Inmunizaciones	Evaluar cumplimiento con esquema vigente y administrar vacunas necesarias para su cumplimiento		✓	1	<b>✓</b>	1	<b>✓</b>	<b>✓</b>	<b>✓</b>
Evaluación y apoyo de lactancia/ orientación alimentación en 1er año	Vigilar aumento de peso en primera semana y referir a grupos de apoyo en la comunidad cuando sea indicado, orientar introducción de sólidos y alimentos	<b>✓</b>	1	1	<b>✓</b>	<b>✓</b>	1	<b>✓</b>	1
Cernimiento de Depresión Materna	Cernimiento Edinburgh/ Referir para apoyo y ayuda si resulta positivo				,	/		1	
Guía Anticipatoria	Enfatizar prácticas de dormir seguro y prevención de lesiones no intencionales	<b>✓</b>	✓	1	1	1	<b>✓</b>	1	1
Cernimiento Auditivo Ley 311, 2003	A infantes con pruebas positivas deben realizárseles la prueba confirmatoria antes de los 3 meses de edad y recibir tratamiento definitivo antes de cumplir 6 meses de edad		1						
Cernimiento Metabólico y Hemoglobinopatía	Ley 84, 1987		✓						
Cernimiento Defecto Cardíaco Congénito Crítico	Oximetría de pulso luego de las 24 horas de nacido, antes de la alta		✓						
Cernimiento Hiperbilirubinemia	Prueba de bilirrubina antes de la alta de hospital, a las 48 horas nacidos en el hogar		✓						
Cernimiento del Desarrollo	Administrar instrumento de cernimiento validado. Ages and Stages (ASQ) última edición o Survey Wellbeing Young Children (SWYC)								1
Evaluación y Cernimiento de riesgo de caries	Cernimiento de riesgo para caries ( <i>Caries-risk</i> Assessment Questionnaire), resultado de alto riesgo, referir inmediatamente con el primer diente al dentista							1	1
Cernimiento Riesgo Tuberculosis	Cuestionario de riesgos, historial de exposición			1				✓	
Cernimiento riesgo de exposición a plomo	Cuestionario de riesgos con resultado positivo, ordenar muestra de plomo en sangre							<b>✓</b>	1

## Infancia (continuación)

Selectivo Infancia	Evaluación	Acción	Visita Prenatal	Recién Nacido	3 a 5 días	1 mes	2 m	4 m	6 m	9 m
Presión	Historial positivo de riesgo	Presión arterial		<b>V</b>	$\checkmark$	$\overline{\mathbf{A}}$	$\overline{\mathbf{V}}$		<b>V</b>	
Visión	Historial y/o físico positivo	Oftalmólogo		<b>V</b>	$\checkmark$	V	V		<b>V</b>	V
Madre Prueba Zika Positivo durante embarazo	Sonograma de cabeza Evaluación por Oftalmólogo Pediátrico, Seguir protocolo de cernimientos recomendado para estos infantes, cernimiento auditivo debe hacerse por "Auditory Brainstem Response" (ABR)	Referir a Servicios de Niños con Necesidades Médicas Especiales (Centros Pediátricos)		V						
Anemia	Historial de prematuro	Hematocrito o Hgb						$\square$		

Universal Niñez Temprana	Acción	12 m	15 m	18 m	24 m	30 m	36 m	48 m
Historial y examen físico	Historial de actividad física y alimentación	✓	✓	<b>✓</b>	<b>✓</b>	1	<b>√</b>	<b>✓</b>
Medida peso/estatura	Clasificar percentil en gráfica	✓	✓	✓	✓	✓	✓	✓
Circunferencia de cabeza	Clasificar percentil en gráfica	1	1	<b>✓</b>	✓			
Guía Anticipatoria	Controlar tiempo exposición a consolas digitales y tv	<b>√</b>	1	<b>✓</b>	<b>√</b>	✓	<b>√</b>	1
Vigilancia desarrollo y evaluación de conducta y condición psicosocial	Observación clínica e historial	<b>√</b>	<b>√</b>	1	<b>√</b>	1	1	1
IMC / BMI	Clasificar percentil en gráfica				✓	1	1	. 🗸
Presión Arterial							✓	<b>√</b>
Inmunizaciones	Evaluar cumplimiento con esquema vigente y administrar vacunas necesarias para su cumplimiento	✓	✓	✓	✓	✓	✓	✓
Agudeza Visual	Evaluar objetivamente agudeza visual (ej.: cartilla Snellen)						✓	✓
Cernimiento auditivo	Audiometría							1
Anemia	Hematocrito o Hgb	✓						
Autismo	Administrar instrumento <i>Modified Checklist for Autism in Toddlers</i> , (M-CHAT) o versión revisada (M-CHAT-R/F), seguir protocolo para autismo			✓	<b>√</b>	✓		
Cernimiento en el Desarrollo	Administrar instrumento de cernimiento validado. <i>Ages and</i> Stages (ASQ) última edición o Survey Wellbeing Young Children (SWYC)			✓		✓		
Evaluación de Salud Oral	Referir al dentista para: limpieza cada 6 meses y barniz de Fluoruro	✓		✓	✓	✓	<b>√</b>	✓
Cernimiento Riesgo Tuberculosis	Cuestionario de riesgos, historial positivo de exposición ordenar PPD	✓			✓		<b>√</b>	✓
Plomo	Nivel de plomo en sangre	1			<b>✓</b>			

## Guías de Servicios Pediátricos Preventivos 2021

Selectivo Niñez Temprana	Evaluación	Acción	12 m	15 m	18 m	24 m	30 m	36 m	48 m
Presión Sanguínea	Historial positivo de riesgos	BP							
Visión	Historial y/o físico positivo	Oftalmólogo	V	<b>V</b>	V		$\checkmark$		
Audición	Historial y/o físico positivo	Audiólogo	V	$\square$		$\square$	$\checkmark$	$\checkmark$	
Anemia	Historial y/o físico positivo	Hematocrito		$\overline{\mathbf{A}}$	V		V	V	V
Dislipidemia	Historial familiar de riesgo enfermedades cardiovasculares y físico positivo (obeso)	Panel lípidos en ayuna				N.			V
Plomo**	Cernimiento de riesgo (Cuestionario de riesgo)	Niveles plomo en sangre, cuando cuestionario es positivo para riesgo de exposición						<b>V</b>	Ø

Universal Niñez	Acción		5 años	6 años	7 años	8 años	9 años	10 años
Historial y examen físico	Historial de actividad física y bie	nestar emocional	1	✓	<b>✓</b>	✓	<b>√</b>	✓
Peso, estatura, IMC/BMI	Clasificar percentil en	gráfica	1	✓	✓	✓	✓	✓
Presión arterial			1	✓	✓	✓	✓	✓
Guía anticipatoria	Promover actividad física más de1 hora o consolas a menos de 2 ho		1	✓	<b>✓</b>	✓	1	✓
Vigilancia desarrollo	Observación clínica e	historial	1	<b>✓</b>	✓	<b>√</b>	<b>✓</b>	✓
Vigilancia conducta	Observación clínica e	historial	1	✓	✓	✓	✓	✓
Inmunizaciones	Evaluar cumplimiento con es Administrar vacunas necesarias para		1	1	✓	<b>✓</b>	1	✓
Agudeza visual	Evaluar objetivamente agudeza visu	al (ej.: cartilla Snellen)	1	✓		<b>✓</b>		✓
Cernimiento auditivos	Audiometría		1	✓		<b>√</b>		✓
Dislipidemia	Cernimiento: panel lípido:	s en ayuna						ez entre 0 años
Salud oral	Visita al dentista para limpieza y eva	uación 2 veces al año	<b>✓</b>	✓	✓	✓	✓	✓
Cernimiento riesgo tuberculosis	Cuestionario de riesgos, historial de exposi prueba IGRA en sangre (solo a m		1	✓	<b>✓</b>	✓	✓	✓
Selectivo	Evaluación	Acción	5 años	6 años	7 años	8 años	9 años	10 años
Visión	Historial y/o físico positivo	Referido oftalmólogo		V				
Audición	Historial positivo	Referido Audiólogo	V	$\overline{\mathbf{A}}$	$\square$	<b>V</b>	$\square$	$\square$
Anemia	Historial y/o físico positivo	Hematocrito o Hgb	V	$\overline{\mathbf{A}}$	$\square$		$\square$	
Plomo	Historial de riesgo a exposición a plomo	Niveles plomo en sangre	Ø	Ø				
Dislipidemia	Historial familiar de riesgo enfermedades cardiovasculares y físico positivo (obeso)	Panel lípidos en ayuna	V	Ø	V			

Universal Jóvenes	Acción	11-14 años	15-17 años	18-21 años
Historial detallado y examen físico	Historial de actividad física y bienestar emocional. Desarrollo características sexuales secundarias, menarquia, sueños mojados, historial actividad sexual, hábitos de dormir, acoso (bullying)	Anual	Anual	Anual
Peso, estatura, IMC/BMI	Clasificar percentil en gráfica	Anual	Anual	Anual
Presión arterial		Anual	Anual	Anual
Vigilancia desarrollo	Observación clínica e historial	Anual	Anual	Anual
Evaluación conducta	Cernimiento conducta de riesgo, conocida como CRAFFT versión 2.1+N en inglés o en español	Anual	Anual	Anual
Evaluación presencia de Violencia y/o Depresión	Cernimiento de depresión, "Patient Health Questionnaire 9" (PHQ9), historial de violencia o agresión	Anual	Anual	Anual
Promoción estilos de vida saludables	(Alimentación, Actividad Física, actividad sexual responsable y saludable, prevención del uso de alcohol y sustancias controladas, prevención de fumar y cigarrillos electrónicos)	Anual	Anual	Anual
Guía anticipatoria	Anticipar cambios fisiológicos y emocionales típicos para cada etapa	Anual	Anual	Anual
Inmunizaciones	Evaluar cumplimiento con esquema vigente. Administrar vacunas necesarias para cumplir con esquema	Anual	Anual	Anual
Visión	Evaluación objetiva utilizando tabla optométrica (ej.: cartilla Snellen)	Una vez entre los 11 a 14 años	Una vez entre los 15 a 17 años	Una vez entre los 18 a 21 años
Cernimiento auditivo	Cernimiento por audiometría que incluya alta frecuencia entre 6,000 a 8,000 hz	Una vez entre 11 a 14 años	Una vez entre los 15 a 17 años	Una vez entre los 18 a 21 años
Dislipidemia	Panel lípidos en ayuna	una vez entre los 9 a 11 años		Una vez entre los 17 a 21 años
Salud Oral	Visita al dentista para evaluación y limpieza profesional 2 veces al año	Anual	Anual	Anual
VIH, Ley 45 de 2016	Prueba de laboratorio con consentimiento previo e información del significado de los resultados positivo o negativo / a partir de los 13 años, repetir prueba cada 5 años	13 años	Una vez entre los 15 a 17 años	
Prueba en orina para Clamidia, Gonorrea	Universal NAAT en orina		Una vez entre los 15 a 17 años	
Sífilis (VDRL)	Laboratorio			Una vez entre los 18 a 21 años
Displasia cervical	Pap smear			A los 21 años

## Guías de Servicios Pediátricos Preventivos 2021

Universal Jóvenes	Acción	11-14 años	15-17 años	18-21 años
Tuberculosis	PPD o IGRA en sangre			Una vez entre los 18 a 21 años
Hepatitis C	Muestra de sangre para presencia de anticuerpos a Hepatitis C			Una vez en después de los 17 años

Selectivo	Evaluación	Acción	Temprana: 11-14 años	Media: 15-17 años	Tardía: 18-21 años
Visión	Historial, físico, cernimiento positivo	Referir al Oftalmólogo		· 🗹	
Audición	Historial, físico, cernimiento positivo	Referir al Audiólogo		V	
Anemia	Historial y/o físico positivo	Hematocrito o Hgb		V	V
Embarazo	Sospecha embarazo	Prueba serológica	$\square$		
Tuberculosis	Exposición casos TB positivo	PPD o IGRA en sangre	V	Ø	
Prueba en orina para Clamidia, Gonorrea	Historial y/o físico positivo	Laboratorios NAATS			V
Sífilis (VDRL)	Historial y físico positivo	Laboratorio VDRL	$\checkmark$	V	

## Enlaces de Referencia:

## Enlaces para pruebas de cernimiento recomendadas

MCHAT y MCHAT-R/F <a href="https://mchatscreen.com/">https://mchatscreen.com/</a>

Ages and Stages (ASQ) http://agesandstages.com/

SWYC <a href="https://www.floatinghospital.org/The-Survey-of-Wellbeing-of-Young-Children/Age-Specific-Forms">https://www.floatinghospital.org/The-Survey-of-Wellbeing-of-Young-Children/Age-Specific-Forms</a>

CRAFFT o Carlos https://crafft.org/get-the-crafft/

Cuestionario para Evaluar Riesgo de Tuberculosis en Poblaciones Pediátricas <a href="http://www.salud.gov.pr/Dept-de-Salud/Documents/Cuestionario%20para%20Evaluar%20Riesgo%20de%20Tuberculosis%20en%20Poblaciones%20Pedi%C3%A1tricas.pdf">http://www.salud.gov.pr/Dept-de-Salud/Documents/Cuestionario%20para%20Evaluar%20Riesgo%20de%20Tuberculosis%20en%20Poblaciones%20Pedi%C3%A1tricas.pdf</a>

Cuestionario para evaluar riesgo de plomo

Cernimiento de depresión PHQ-9 para adolescentes https://aidsetc.org/sites/default/files/resources files/PHQ-A%20Spanish II%20.pdf

Otros cernimientos para desórdenes de salud mental https://www.hiv.uw.edu/page/mental-health-screening/ihds

Herramienta para identificar otros cernimientos <a href="https://screeningtime.org/star-center/#/screening-tools">https://screeningtime.org/star-center/#/screening-tools</a>

## Enlaces para herramientas en las visitas preventivas

Manual de AAP, Códigos para facturar visitas pediátricas <a href="https://downloads.aap.org/AAP/PDF/Coding%20Preventive%20Care.pdf">https://downloads.aap.org/AAP/PDF/Coding%20Preventive%20Care.pdf</a>

**Bright Futures AAP** 

https://brightfutures.aap.org/Pages/default.aspx



# Preguntas sobre evaluación de riesgos

## Cuestionario sobre evaluación de riesgos

	Resp	Respuesta
Pregunta	Sí	No
<ol> <li>¿Vive su hijo en una casa o en un edificio construido antes de 1978 que presente pintura descascarada o agrietada o en el cual se haya realizado recientemente, se esté realizando o se planee realizar una restauración o remodelación, o visita habitualmente su hijo una casa o un edificio con las características mencionadas?</li> </ol>		
Nota: Este lugar puede incluir una guardería infantil, el preescolar y el hogar de su niñera o de algún pariente.		
2. ¿Alguna vez han vivido su hijo o su familia fuera de los Estados Unidos o han llegado recientemente de algún viaje en el extranjero?		
3. ¿Tiene su hijo hermanos, amigos o vive con alguna persona que está recibiendo tratamiento por intoxicación con plomo?		
<ol> <li>¿Se lleva su hijo a la boca objetos como juguetes, joyas o llaves frecuentemente?</li> <li>¿Ingiere su hijo sustancias no comestibles (pica)?</li> <li>Nota: Se debe destacar la posibilidad del hábito de llevarse juguetes a la boca debido a las retiradas recientes.</li> </ol>		
<ol> <li>¿Está su hijo en contacto frecuente con algún adulto cuyo trabajo o hobby implique la exposición al plomo?</li> <li>Nota: Trabajos como pintar viviendas, renovar, construir, soldar o la alfarería. Ejemplos de hobbies: realizar tareas de alfarería o fabricación de vidrios, pescar, fabricar armas de fuego y coleccionar figuritas de plomo.</li> </ol>	43	
6. ¿Vive su hijo cerca de alguna fundidora de plomo, planta de reciclado de baterías u		



otra industria activa donde probablemente se libere plomo o vive su hijo cerca de alguna autopista principal con mucho tráfico donde el suelo y el polvo puedan estar contaminados con plomo?

padres o cuidadores. Haga toda pregunta adicional que pueda resultar específica a una Nota: En caso de que dicha industria sea local, puede resultar necesario alertar a los comunidad en particular. En caso de que la respuesta a cualquiera de las preguntas anteriores sea afirmativa, se considerará que el niño presenta riesgo de exposición a altos niveles de plomo y se le deberá realizar un análisis de plomo en sangre.

Questions or comments: dohweb@health.state.ny.us

Revisado: December 2007

DisclaimerPrivacy PolicyAccessibility

## ESCALA DE EDINBURGO (Spanish Version)

Como usted hace poco tuvo un bebé, nos gustaría saber como se ha estado sintiendo. Por favor SUBRAYE la respuesta que más se acerca a como se ha sentido en los últimos 7 días. C Por favor haga un círculo alrededor de la respuesta que más se acerca a como se ha sentido en los últimos 7 días.

Éste es un ejemplo ya completo:

## Me he sentido contenta:

- Sí, siempre
- Sí, casi siempre
- No muy a menudo
  - No, nunca

## En los últimos 7 días:

- He podido reír y ver el lado bueno de las cosas: \_;
- Tanto como siempre 0
- No tanto ahora
- Mucho menos 20
- No, no he podido
- He mirado al futuro con placer: d
  - Tanto como siempre 0
- Algo menos de lo que solía hacer
  - Definitivamente menos 20
    - No, nada
- Me he culpado sin necesidad cuando las cosas marchaban mal: i,
- Sí, casi siempre
- No muy a menudo Sí, algunas veces
  - No, nunca 0
- He estado ansiosa y preocupada sin motivo: 4
  - No, nada
- Casi nada
- Si, a veces
- Sí, a menudo
- He sentido miedo o pánico sin motivo alguno: 5
  - Si, bastante
- Sí, a veces
- No, no mucho No, nada

## En los últimos 7 días:

- Las cosas me oprimen o agobian: 6.
  - Sí, casi siempre
- Si, a veces
- No, casi nunca
  - No, nada
- Me he sentido tan infeliz, que he tenido dificultad para dormir: 1
- Sí, casi siempre
  - Sí, a menudo
- No muy a menudo
  - No, nada
- Me he sentido triste y desgraciada: 8
- Sí, casi siempre
- Si, bastante a menudo
  - No muy a menudo
    - No, nada
- He estado tan infeliz que he estado llorando: 6
- Sí, casi siempre
- Si, bastante a menudo
  - Sólo ocasionalmente
    - No, nunca
- He pensado en hacerme daño a mí misma: 10.
  - Sí, bastante a menudo
- Sí, a menudo
  - Casi nunca
- No, nunca

## Scoring and Other Information

respect copyright (which remains with the British Journal of Psychiatry) quoting the names of the authors, scores for each of the ten items. Users may reproduce the scale without further permission providing they 5-10 are reverse scored (i.e., 3, 2, 1, and 0). The total score is calculated by adding together the Response categories are scored 0, 1, 2, and 3 according to increased severity of the symptom. the title and the source of the paper in all reproduced copies.

prolonged than the "blues" (which occur in the first week after delivery) but less severe than puerperal health professionals to detect mothers suffering from postnatal depression; a distressing disorder more The Edinburgh Postnatal Depression Scale (EPDS) has been developed to assist primary care psychosis.

tasks, but their enjoyment of life is seriously affected and it is possible that there are long-term effects on many depressed mothers remain untreated. These mothers may cope with their baby and with household Previous studies have shown that postnatal depression affects at least 10% of women and that the family.

feeling during the past week. Most mothers complete the scale without difficulty in less than 5 minutes. The EPDS was developed at health centres in Livingston and Edinburgh. It consists of ten short statements. The mother underlines which of the four possible responses is closest to how she has been

scale indicates how the mother has felt during the previous week, and in doubtful cases it may be usefully suffering from a depressive illness of varying severity. Nevertheless the EPDS score should not override The validation study showed that mothers who scored above a threshold 12/13 were likely to be repeated after 2 weeks. The scale will not detect mothers with anxiety neuroses, phobias or personality clinical judgement. A careful clinical assessment should be carried out to confirm the diagnosis. The

## Instructions for users

- The mother is asked to underline the response which comes closest to how she has been feeling in the previous 7 days.
- 2. All ten items must be completed.
- Care should be taken to avoid the possibility of the mother discussing her answers with others. 3
- The mother should complete the scale herself, unless she has limited English or has difficulty with reading. 4
- The EPDS may be used at 6-8 weeks to screen postnatal women or during pregnancy. The child health clinic, postnatal check-up or a home visit may provide suitable opportunities for its completion. 5

Development of the 10-item Edinburgh Postnatal Depression Scale. British Journal of Cox, J. L., Holden, J. M., & Sagovsky, R. (1987). Detection of postnatal depression: Psychiatry, 150, 782-786. This Spanish version was developed at the University of Iowa based on earlier Spanish versions of the instrument. For further information, please contact Michael W. O'Hara, Department of Psychology, University of Iowa, Iowa City, IA 52245. mike-ohara@uiowa.edu.

## **Recommendations for Preventive Pediatric Health Care**



Bright Futures/American Academy of Pediatrics



Each child and family is unique; therefore, these Recommendations for Preventive Pediatric Health Care are designed for the care of children who are receiving competent parenting, have no manifestations of any important health problems, and are growing and developing in a satisfactory fashion. Developmental, psychosocial, and chronic disease issues for children and adolescents may require frequent counseling and treatment visits separate from preventive care visits. Additional visits also may become necessary if circumstances suggest variations from normal.

These recommendations represent a consensus by the American Academy of Pediatrics (AAP) and Bright Futures. The AAP continues to emphasize the great importance of continuity of care in comprehensive health supervision

Refer to the specific guidance by age as listed in the Bright Futures Guidelines (Hagan JF, Shaw JS, Duncan PM, eds. Bright Futures: Guidelines for Health Supervision of Infants, Children, and Adolescents. 4th ed. American Academy of Pediatrics: 2017).

The recommendations in this statement do not indicate an exclusive course of treatment or serve as a standard of medical care. Variations, taking into account individual circumstances, may be appropriate.

The Bright Futures/American Academy of Pediatrics Recommendations for Preventive Pediatric Health Care are updated annually.

Copyright © 2021 by the American Academy of Pediatrics, updated March 2021

No part of this statement may be reproduced in any form or by any means without prior written permission from the American Academy of Pediatrics except for one copy for personal use.

		1		INFANCY	1 -		1 .					CHILDHOOI							IILDHOO								LESCENC				
AGE <sup>1</sup>	Prenatal <sup>2</sup>	Newborn <sup>3</sup>	3-5 d⁴	By 1 mo	2 mo	4 mo	6 mo	9 mo	12 mo	15 mo	18 mo	24 mo	30 mo	3 y	4 y	5 y	6 y	7 y	8 y	9 y	10 y	11 y	12 y	13 y	14 y	15 y	16 y	17 y	18 y	19 y	20 y
HISTORY Initial/Interval	•	•	•	•	•	•	•	•	•	•	•	•	•	•	•	•	•	•	•	•	•	•	•	•	•	•	•	•	•	•	•
MEASUREMENTS																															
Length/Height and Weight		•	•	•	•	•	•	•	•	•	•	•	•	•	•	•	•	•	•	•	•	•	•	•	•	•	•	•	•	•	•
Head Circumference		•	•	•	•	•	•	•	•	•	•	•																			
Weight for Length		•	•	•	•	•	•	•	•	•	•																				
Body Mass Index <sup>5</sup>												•	•	•	•	•	•	•	•	•	•	•	•	•	•	•	•	•	•	•	•
Blood Pressure <sup>6</sup>		*	*	*	*	*	*	*	*	*	*	*	*	•	•	•	•	•	•	•	•	•	•	•	•	•	•	•	•	•	•
SENSORY SCREENING																															
Vision <sup>7</sup>		*	*	*	*	*	*	*	*	*	*	*	*	•	•	•	•	*	•	*	•	*	•	*	*	•	*	*	*	*	*
Hearing		●8	●9-		-	*	*	*	*	*	*	*	*	*	•	•	•	*	•	*	•	<b>←</b>		●10 —	<b></b>	<b>←</b>	<b>-•</b> -	<b></b>	<b>←</b>		-
DEVELOPMENTAL/BEHAVIORAL HEALTH																															
Developmental Screening <sup>11</sup>								•			•		•																		
Autism Spectrum Disorder Screening <sup>12</sup>											•	•																			
Developmental Surveillance		•	•	•	•	•	•		•	•		•		•	•	•	•	•	•	•	•	•	•	•	•	•	•	•	•	•	•
Psychosocial/Behavioral Assessment <sup>13</sup>		•	•	•	•	•	•	•	•	•	•	•	•	•	•	•	•	•	•	•	•	•	•	•	•	•	•	•	•	•	•
Tobacco, Alcohol, or Drug Use Assessment <sup>14</sup>																						*	*	*	*	*	*	*	*	*	*
Depression Screening <sup>15</sup>																							•	•	•	•	•	•	•	•	•
Maternal Depression Screening <sup>16</sup>				•	•	•	•																								
PHYSICAL EXAMINATION <sup>17</sup>		•	•	•	•	•	•	•	•	•	•	•	•	•	•	•	•	•	•	•	•	•	•	•	•	•	•	•	•	•	•
PROCEDURES <sup>18</sup>																															
Newborn Blood		●19	●20 -		-																										
Newborn Bilirubin <sup>21</sup>		•																													
Critical Congenital Heart Defect <sup>22</sup>		•																													
Immunization <sup>23</sup>		•	•	•	•	•	•	•	•	•	•	•	•	•	•	•	•	•	•	•	•	•	•	•	•	•	•	•	•	•	•
Anemia <sup>24</sup>						*			•	*	*	*	*	*	*	*	*	*	*	*	*	*	*	*	*	*	*	*	*	*	*
Lead <sup>25</sup>							*	*	● or ★ <sup>26</sup>		*	● or ★ <sup>26</sup>		*	*	*	*														
Tuberculosis <sup>27</sup>				*			*		*			*		*	*	*	*	*	*	*	*	*	*	*	*	*	*	*	*	*	*
Dyslipidemia <sup>28</sup>												*			*		*		*	<b>←</b>	-•-	<b></b>	*	*	*	*	*	<b>←</b>			-•
Sexually Transmitted Infections <sup>29</sup>																						*	*	*	*	*	*	*	*	*	*
HIV <sup>30</sup>																						*	*	*	*	<b>←</b>			<b>→</b>	*	*
Hepatitis C Virus Infection <sup>31</sup>																													• —		
Cervical Dysplasia <sup>32</sup>																															
ORAL HEALTH <sup>33</sup>							●34	●34	*		*	*	*	*	*	*	*														
Fluoride Varnish <sup>35</sup>							-				<b>-</b> • -					<b>→</b>															
Fluoride Supplementation <sup>36</sup>							*	*	*		*	*	*	*	*	*	*	*	*	*	*	*	*	*	*	*	*				
ANTICIPATORY GUIDANCE	•	•	•	•	•	•	•	•	•	•	•	•	•	•	•	•	•	•	•	•	•	•	•	•	•	•	•	•	•	•	•

- 1. If a child comes under care for the first time at any point on the schedule, or if any items are not accomplished at the suggested age, the schedule should be brought up to date at the earliest possible time.
- 2. A prenatal visit is recommended for parents who are at high risk, for first-time parents, and for those who request a conference. The prenatal visit should include anticipatory guidance, pertinent medical history, and a discussion of benefits of breastfeeding and planned method of feeding, per "The Prenatal Visit" (https://pediatrics.aappublications.org/content/142/1/e20181218).
- 3. Newborns should have an evaluation after birth, and breastfeeding should be encouraged (and instruction and support should
- 4. Newborns should have an evaluation within 3 to 5 days of birth and within 48 to 72 hours after discharge from the hospital to include evaluation for feeding and jaundice. Breastfeeding newborns should receive formal breastfeeding evaluation, and their mothers should receive encouragement and instruction, as recommended in "Breastfeeding and the Use of Human Milk" (http://pediatrics.aappublications.org/content/129/3/e827.full). Newborns discharged less than 48 hours after delivery must be examined within 48 hours of discharge, per "Hospital Stay for Healthy Term Newborns" (http:// pediatrics.aappublications.org/content/125/2/405.full).
- 5. Screen, per "Expert Committee Recommendations Regarding the Prevention, Assessment, and Treatment of Child and Adolescent Overweight and Obesity: Summary Report" (http://pediatrics.aappublications.org/content/120/Supplement\_4/S164.full)
- 6. Screening should occur per "Clinical Practice Guideline for Screening and Management of High Blood Pressure in Children and  $Adolescents'' (\underline{http://pediatrics.aappublications.org/content/140/3/e20171904}). \ Blood\ pressure\ measurement\ in\ infants\ and\ and\ are the following the property of t$ children with specific risk conditions should be performed at visits before age 3 years.

- A visual acuity screen is recommended at ages 4 and 5 years, as well as in cooperative 3-year-olds. Instrument-based screening may be used to assess risk at ages 12 and 24 months, in addition to the well visits at 3 through 5 years of age. See "Visual System Assessment in Infants, Children, and Young Adults by Pediatricians" (http://pediatrics.aappublications.org/ content/137/1/e20153596) and "Procedures for the Evaluation of the Visual System by Pediatricians" (http://pediatrics.aappublications.org/content/137/1/e20153597).
- Confirm initial screen was completed, verify results, and follow up, as appropriate. Newborns should be screened, per "Year 2007 Position Statement: Principles and Guidelines for Early Hearing Detection and Intervention Programs" (http://pediatrics.aappublications.org/content/120/4/898.full).
- 9. Verify results as soon as possible, and follow up, as appropriate.
- 10. Screen with audiometry including 6,000 and 8,000 Hz high frequencies once between 11 and 14 years, once between 15 and 17 years, and once between 18 and 21 years. See "The Sensitivity of Adolescent Hearing Screens Significantly Improves by Adding High Frequencies" (https://www.sciencedirect.com/science/article/abs/pii/S1054139X16000483).
- 11. Screening should occur per "Promoting Optimal Development: Identifying Infants and Young Children With Developmental Disorders Through Developmental Surveillance and Screening" (https://pediatrics.aappublications.org/content/145/1/
- 12. Screening should occur per "Identification, Evaluation, and Management of Children With Autism Spectrum Disorder' (https://pediatrics.aappublications.org/content/145/1/e20193447)

- depression, and social determinants of health. See "Promoting Optimal Development: Screening for Behavioral and Emotional Problems" (http://pediatrics.aappublications.org/content/135/2/384) and "Poverty and Child Health in the United States" (http://pediatrics.aappublications.org/content/137/4/e20160339).
- 14. A recommended assessment tool is available at http://crafft.org.
- 15. Recommended screening using the Patient Health Questionnaire (PHQ)-2 or other tools available in the GLAD-PC toolkit and at https://downloads.aap.org/AAP/PDF/Mental\_Health\_Tools\_for\_Pediatrics.pdf.
- 16. Screening should occur per "Incorporating Recognition and Management of Perinatal Depression Into Pediatric Practice" (https://pediatrics.aappublications.org/content/143/1/e20183259).
- 17. At each visit, age-appropriate physical examination is essential, with infant totally unclothed and older children undressed and suitably draped. See "Use of Chaperones During the Physical Examination of the Pediatric Patient" (http://pediatrics.aappublications.org/content/127/5/991.full).
- 18. These may be modified, depending on entry point into schedule and individual need.
- 19. Confirm initial screen was accomplished, verify results, and follow up, as appropriate. The Recommended Uniform Screening Panel (https://www.hrsa.gov/advisory-committees/heritable-disorders/rusp/index.html), as determined by The Secretary's Advisory Committee on Heritable Disorders in Newborns and Children, and state newborn screening laws/regulations (https://www.babysfirsttest.org/newborn-screening/states) establish the criteria for and coverage of newborn screening procedures and programs.

(continued)

### (continued)

- 20. Verify results as soon as possible, and follow up, as appropriate.
- Confirm initial screening was accomplished, verify results, and follow up, as appropriate.
   See "Hyperbilirubinemia in the Newborn Infant ≥35 Weeks' Gestation: An Update With Clarifications" (http://pediatrics.aappublications.org/content/124/4/1193).
- 22. Screening for critical congenital heart disease using pulse oximetry should be performed in newborns, after 24 hours of age, before discharge from the hospital, per "Endorsement of Health and Human Services Recommendation for Pulse Oximetry Screening for Critical Congenital Heart Disease" (http://pediatrics.aappublications.org/content/129/1/190.full).
- Schedules, per the AAP Committee on Infectious Diseases, are available at https://redbook.solutions.aap.org/SS/immunization\_Schedules.aspx. Every visit should be an opportunity to update and complete a child's immunizations.
- 24. Perform risk assessment or screening, as appropriate, per recommendations in the current edition of the AAP Pediatric Nutrition: Policy of the American Academy of Pediatrics (Iron chapter).
- For children at risk of lead exposure, see "Prevention of Childhood Lead Toxicity"
   (<a href="http://pediatrics.aappublications.org/content/138/1/e20161493">http://pediatrics.aappublications.org/content/138/1/e20161493</a>) and "Low Level Lead Exposure Harms Children: A Renewed Call for Primary Prevention"
   (<a href="http://www.cdc.gov/nceh/lead/ACCLPP/Final\_Document\_030712.pdf">http://www.cdc.gov/nceh/lead/ACCLPP/Final\_Document\_030712.pdf</a>).
- Perform risk assessments or screenings as appropriate, based on universal screening requirements for patients with Medicaid or in high prevalence areas.
- 27. Tuberculosis testing per recommendations of the AAP Committee on Infectious Diseases, published in the current edition of the AAP Red Book: Report of the Committee on Infectious Diseases. Testing should be performed on recognition of high-risk factors.
- See "Integrated Guidelines for Cardiovascular Health and Risk Reduction in Children and Adolescents" (http://www.nhlbi.nih.gov/guidelines/cvd\_ped/index.htm).
- Adolescents should be screened for sexually transmitted infections (STIs) per recommendations in the current edition of the AAP Red Book: Report of the Committee on Infectious Diseases.
- 30. Adolescents should be screened for HIV according to the US Preventive Services Task Force (USPSTF) recommendations (https://www.uspreventiveservicestaskforce.org/uspstf/recommendation/human-immunodeficiency-virus-hiv-infection-screening) once between the ages of 15 and 18, making every effort to preserve confidentiality of the adolescent. Those at increased risk of HIV infection, including those who are sexually active, participate in injection drug use, or are being tested for other STIs, should be tested for HIV and reassessed annually.

- 31. All individuals should be screened for hepatitis C virus (HCV) infection according to the USPSTF (https://www.uspreventiveservicestaskforce.org/uspstf/recommendation/hepatitis-c-screening) and Centers for Disease Control and Prevention (CDC) recommendations (https://www.cdc.gov/mmwr/volumes/69/rr/rr6902a1.htm) at least once between the ages of 18 and 79. Those at increased risk of HCV infection, including those who are persons with past or current injection drug use, should be tested for HCV infection and reassessed annually.
- 32. See USPSTF recommendations (https://www.uspreventiveservicestaskforce.org/uspstf/recommendation/cervical-cancer-screening). Indications for pelvic examinations prior to age 21 are noted in "Gynecologic Examination for Adolescents in the Pediatric Office Setting" (http://pediatrics.aappublications.org/content/126/3/583.full).
- 33. Assess whether the child has a dental home. If no dental home is identified, perform a risk assessment (https://www.aap.org/en-us/advocacy-and-policy/aap-health-initiatives/Oral-Health/Pages/Oral-Health-Practice-Tools.aspx) and refer to a dental home. Recommend brushing with fluoride toothpaste in the proper dosage for age. See "Maintaining and Improving the Oral Health of Young Children" (http://pediatrics.aappublications.org/content/134/6/1224).
- Perform a risk assessment (https://www.aap.org/en-us/advocacy-and-policy/ aap-health-initiatives/Oral-Health/Pages/Oral-Health-Practice-Tools.aspx).
   See "Maintaining and Improving the Oral Health of Young Children" (http://pediatrics.aappublications.org/content/134/6/1224).
- 35. See USPSTF recommendations (https://www.uspreventiveservicestaskforce.org/ Page/Document/UpdateSummaryFinal/dental-caries-in-children-from-birththrough-age-5-years-screening). Once teeth are present, fluoride varnish may be applied to all children every 3 to 6 months in the primary care or dental office. Indications for fluoride use are noted in "Fluoride Use in Caries Prevention in the Primary Care Setting" (http://pediatrics.aappublications.org/content/134/3/626).
- If primary water source is deficient in fluoride, consider oral fluoride supplementation.
   See "Fluoride Use in Caries Prevention in the Primary Care Setting" (http://pediatrics.aappublications.org/content/134/3/626).



## Summary of Changes Made to the Bright Futures/AAP Recommendations for Preventive Pediatric Health Care (Periodicity Schedule)

This schedule reflects changes approved in November 2020 and published in March 2021. For updates and a list of previous changes made, visit www.aap.org/periodicityschedule.

## **CHANGES MADE IN NOVEMBER 2020**

### DEVELOPMENTAL

Footnote 11 has been updated to read as follows: "Screening should occur per 'Promoting Optimal Development:
 Identifying Infant and Young Children With Developmental Disorders Through Developmental Surveillance and Screening'
 (https://pediatrics.aappublications.org/content/145/1/e20193449)."

### **AUTISM SPECTRUM DISORDER**

• Footnote 12 has been updated to read as follows: "Screening should occur per'Identification, Evaluation, and Management of Children With Autism Spectrum Disorder' (https://pediatrics.aappublications.org/content/145/1/e20193447)."

## **HEPATITIS C VIRUS INFECTION**

- Screening for hepatitis C virus infection has been added to occur at least once between the ages of 18 and 79 years (to be consistent with recommendations of the USPSTF and CDC).
- Footnote 31 has been added to read as follows: "All individuals should be screened for hepatitis C virus (HCV) infection according to the USPSTF (<a href="https://www.uspreventiveservicestaskforce.org/uspstf/recommendation/hepatitis-c-screening">https://www.uspreventiveservicestaskforce.org/uspstf/recommendation/hepatitis-c-screening</a>) and Centers for Disease Control and Prevention (CDC) recommendations (<a href="https://www.cdc.gov/mmwr/volumes/69/rr/rr6902a1.htm">https://www.cdc.gov/mmwr/volumes/69/rr/rr6902a1.htm</a>) at least once between the ages of 18 and 79. Those at increased risk of HCV infection, including those who are persons with past or current injection drug use, should be tested for HCV infection and reassessed annually."
- Footnotes 31 through 35 have been renumbered as footnotes 32 through 36.

## **CHANGES MADE IN OCTOBER 2019**

### **MATERNAL DEPRESSION**

• Footnote 16 has been updated to read as follows: "Screening should occur per 'Incorporating Recognition and Management of Perinatal Depression Into Pediatric Practice' (https://pediatrics.aappublications.org/content/143/1/e20183259)."

## **CHANGES MADE IN DECEMBER 2018**

## **BLOOD PRESSURE**

Footnote 6 has been updated to read as follows: "Screening should occur per 'Clinical
 Practice Guideline for Screening and Management of High Blood Pressure in Children and Adolescents' (<a href="http://pediatrics.aappublications.org/content/140/3/e20171904">http://pediatrics.aappublications.org/content/140/3/e20171904</a>). Blood pressure measurement in infants and children with specific risk conditions should be performed at visits before age 3 years."

## ANEMIA

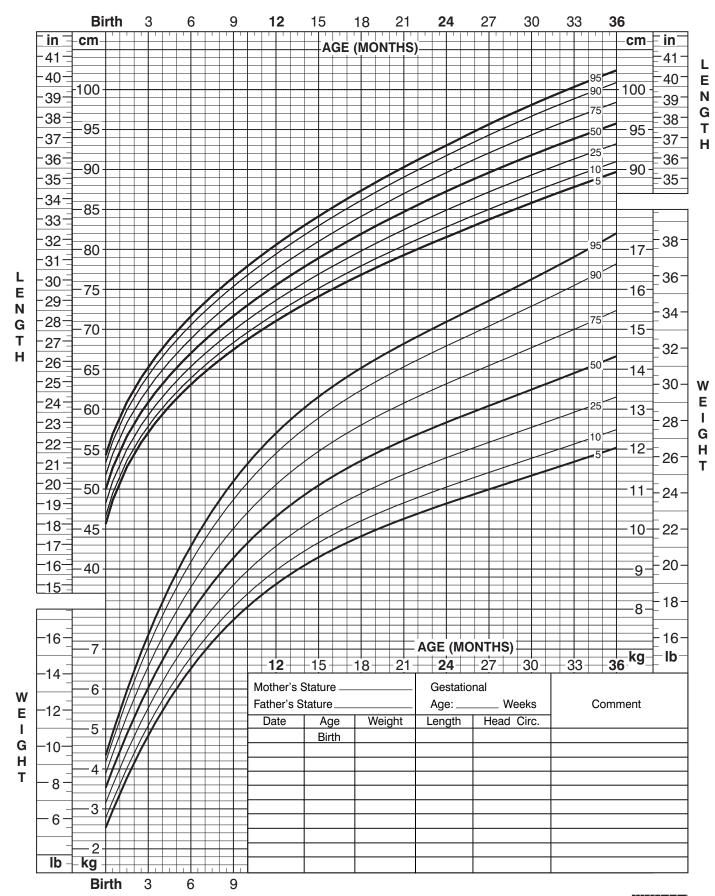
• Footnote 24 has been updated to read as follows: "Perform risk assessment or screening, as appropriate, per recommendations in the current edition of the AAP *Pediatric Nutrition: Policy of the American Academy of Pediatrics* (Iron chapter)."

### LEAD

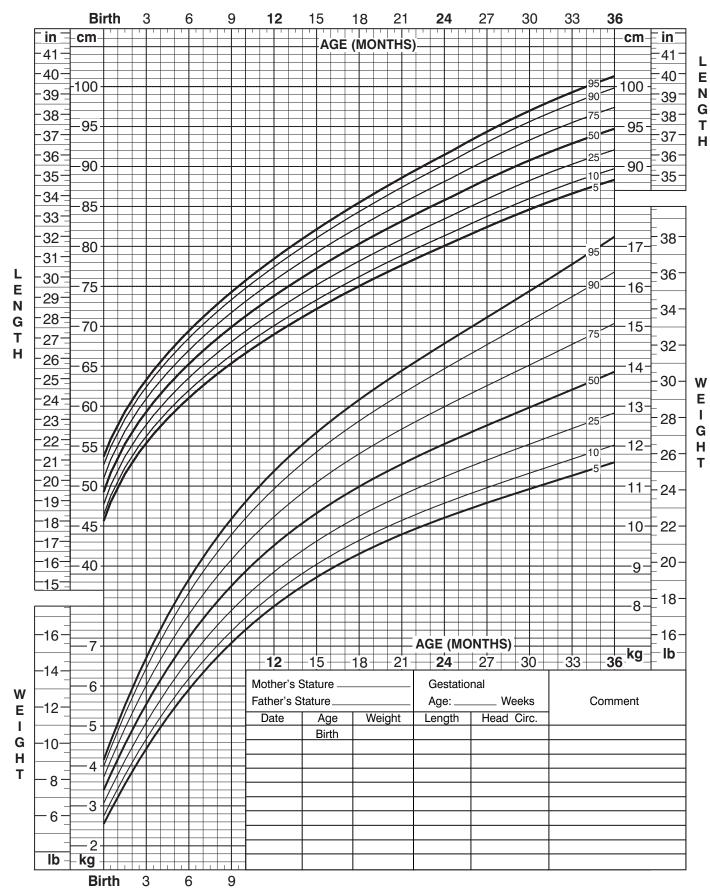
Footnote 25 has been updated to read as follows: "For children at risk of lead exposure, see 'Prevention of Childhood Lead Toxicity'
 (<a href="http://pediatrics.aappublications.org/content/138/1/e20161493">http://pediatrics.aappublications.org/content/138/1/e20161493</a>) and 'Low Level Lead Exposure Harms Children: A Renewed Call for Primary Prevention' (<a href="https://www.cdc.gov/nceh/lead/ACCLPP/Final\_Document\_030712.pdf">https://www.cdc.gov/nceh/lead/ACCLPP/Final\_Document\_030712.pdf</a>)."



This program is supported by the Health Resources and Services Administration (HRSA) of the U.S. Department of Health and Human Services (HHS) as part of an award totaling \$5,000,000 with 10 percent financed with non-governmental sources. The contents are those of the author(s) and do not necessarily represent the official views of, nor an endorsement, by HRSA, HHS, or the U.S. Government. For more information, please visit HRSA.gov.



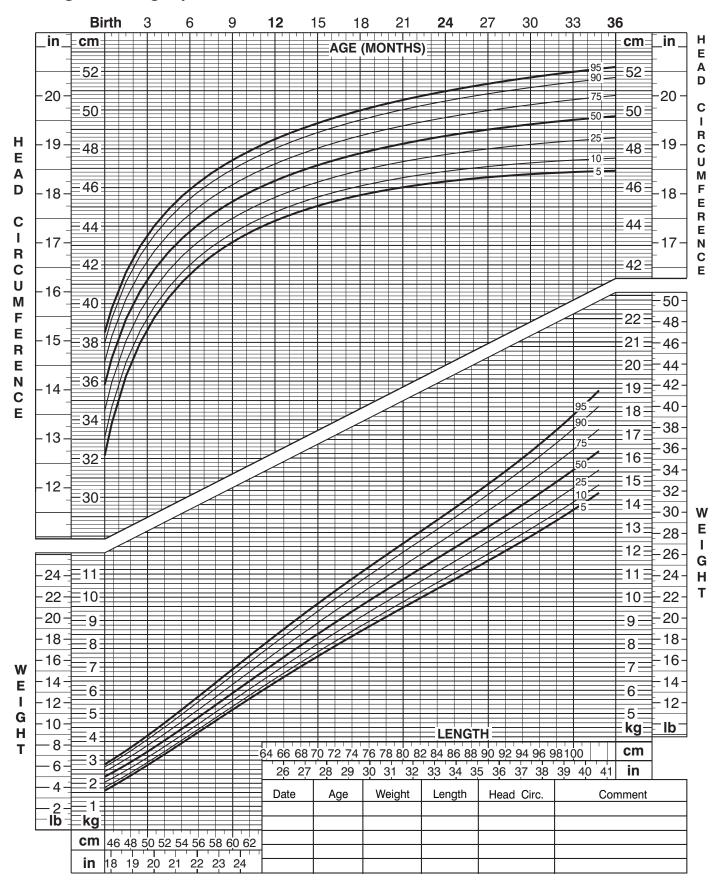
Published May 30, 2000 (modified 4/20/01).



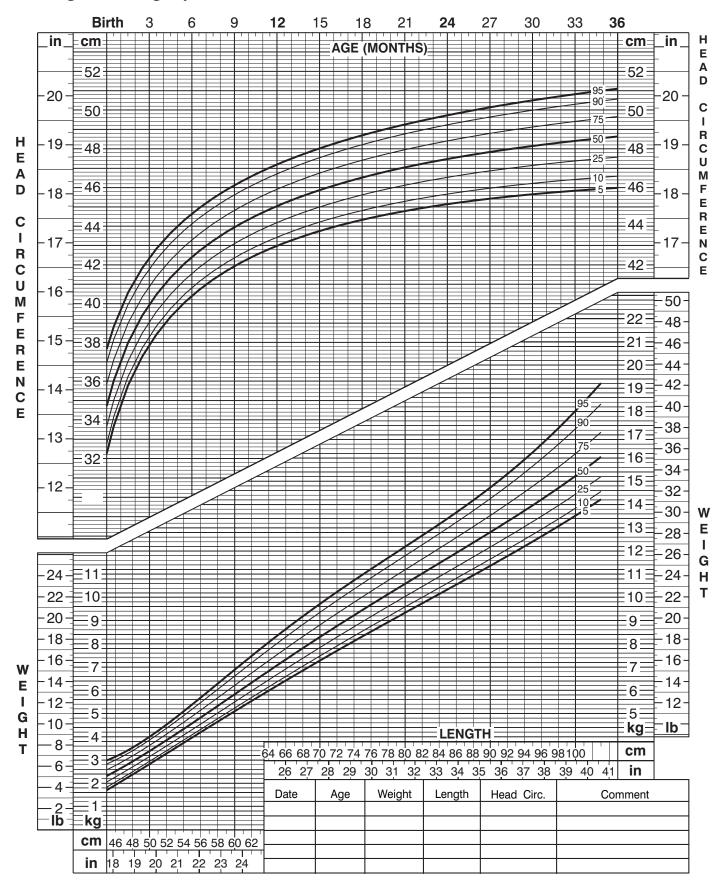
Published May 30, 2000 (modified 4/20/01).

Birth to 36 months: Boys Head circumference-for-age and Weight-for-length percentiles

NAME \_\_\_\_\_\_RECORD # \_\_\_\_\_



Birth to 36 months: Girls Head circumference-for-age and Weight-for-length percentiles



S

RECORD # \_ 12 13 14 15 16 17 18 19 20 cm⊥in Mother's Stature Father's Stature AGE (YEARS) -76 Date Age Weight Stature BMI\* 190 95 <del>- 90</del> 185 Т 180 70 175 T -25 68 U \*To Calculate BMI: Weight (kg) ÷ Stature (cm) ÷ Stature (cm) x 10,000 170 R or Weight (lb) + Stature (in) + Stature (in) x 703 ∃10: 66 Ε 165 9=10=11 -5<del>=6=7=8</del>= 64 160 160 62 62 155 155 60-60 150 150 58-145 56 140 105 230 54 100 220 135 52-95 210 130 90 200 50-125 190 48 120 E180 46 115 80 -170 44 75 110 160 42-105 70 150 40-65 140 100 25 38 60 = 130 95 G 10 36-Н 90 55 120 T 34-50 110 85 32-45‡100 80 30-40 - 90 <u></u> ₩80 -80 35 35 70-30 30 60--60 25 25 50 20 20 40= 40 15 \_ 30-15 30-10 10

AGE (YEARS)

12 13 14 15

16 17

3 Published May 30, 2000 (modified 11/21/00).

S

T

Α

T

U

R

Е

W

Ε

G

Н

lb =

∶kg

2

8

9

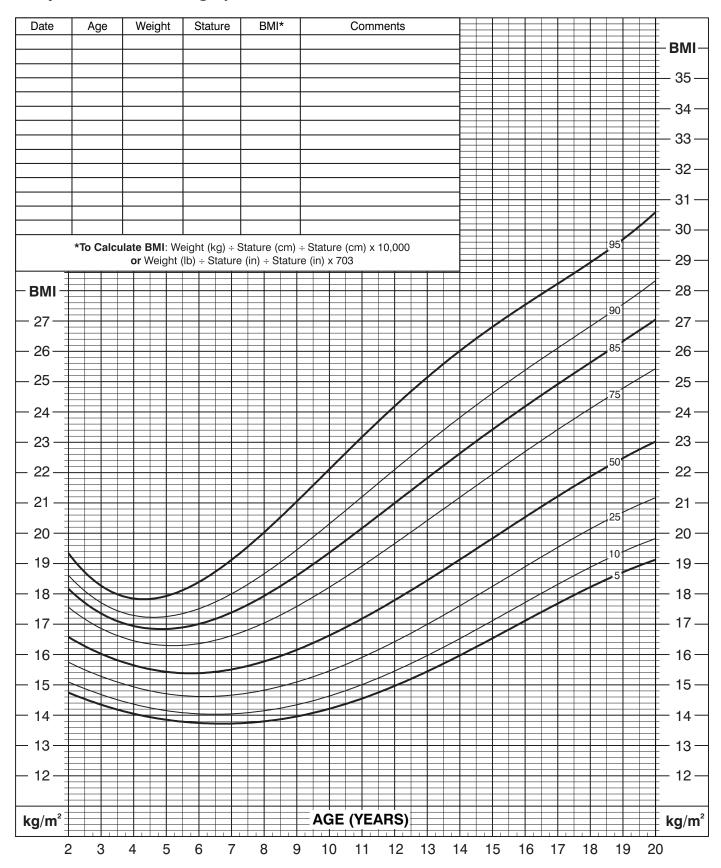
6

5

4

kg = lb

## 2 to 20 years: Boys Body mass index-for-age percentiles



12 13 14 15 16 17 18 19 20 Mother's Stature Father's Stature cm ‡in AGE (YEARS) -76 Date Age Weight Stature BMI\* 190 185 S Т 180 70 175 T 95 68 U \*To Calculate BMI: Weight (kg) ÷ Stature (cm) ÷ Stature (cm) x 10,000 170 R or Weight (lb) + Stature (in) + Stature (in) x 703 <del>-</del> 75 66 Ε 165 9=10=11 -5<del>=6=7=8</del>= 50 64 160 160 -25 62 62 -10-155 155 60-60 150 150 58-145 56 140 105 230 54 100 220 135 52-95 210 130 90 200 50-125 48-<u>-</u>190 120 85 180 46-115 80 -170 44 75 110 160 42-105 70 150-40-65 140 100 38 60 130 95 G 36-Н 90 55 120 T -25 34-50 110 85 - 10 32-45 100 80 30-40 - 90 <u>+</u>80 -80 35 35 70-30 30 60--60 25≟ 25 50 20 20 40= 40-15 30 15 30-10 10‡ AGE (YEARS) kg = lb lb = ∶kg

12 13 14 15

16 17

3 Published May 30, 2000 (modified 11/21/00).

2

4

5

S Т

Α

T

U

R

Ε

W

Ε

G

Н

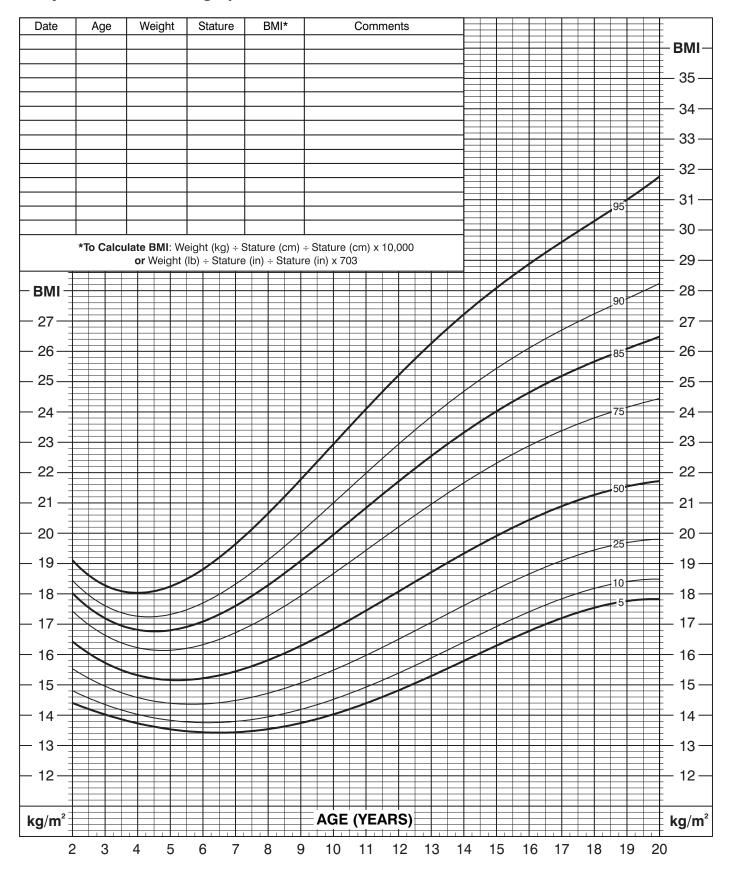
8


9

10 11

6

# 2 to 20 years: Girls Body mass index-for-age percentiles





# Periodicity of Examination, Preventive Dental Services, Anticipatory Guidance/Counseling, and Oral Treatment for Infants, Children, and Adolescents

#### **Latest Revision**

2018

#### **Purpose**

The American Academy of Pediatric Dentistry (AAPD) intends these recommendations to help practitioners make clinical decisions concerning preventive oral health interventions, including anticipatory guidance and preventive counseling, for infants, children, and adolescents.

#### Methods

This document was developed by the Clinical Affairs Committee and adopted in 1991. This document is a revision of the previous version, last revised in 2013. The update used electronic database and hand searches of articles in the medical and dental literature using the terms: periodicity of dental examinations, dental recall intervals, preventive dental services, anticipatory guidance and dentistry, caries risk assessment, early childhood caries, dental caries prediction, dental care cost effectiveness and children, periodontal disease and children and adolescents U.S., pit and fissure sealants, dental sealants, fluoride supplementation and topical fluoride, dental trauma, dental fracture and tooth, non-nutritive oral habits, treatment of developing malocclusion, removal of wisdom teeth, removal of third molars; fields: all; limits: within the last 10 years, humans, English, and clinical trials; birth through age 18. From this search, 1,884 articles matched these criteria and were evaluated by title and/or abstract. Information from 49 articles was chosen for review to update this document. When data did not appear sufficient or were inconclusive, recommendations were based upon expert and/ or consensus opinion by experienced researchers and clinicians.

#### Background

Professional dental care is necessary to maintain oral health. <sup>1</sup> The AAPD emphasizes the importance of initiating professional oral health intervention in infancy and continuing through adolescence and beyond. <sup>2</sup> The periodicity of professional oral health intervention and services is based on a patient's individual needs and risk indicators. <sup>3-8</sup> Each age group, as well as each individual child, has distinct developmental needs to be addressed at specific intervals as part of a comprehensive evaluation. <sup>2,9-11</sup> Continuity of care is based on the assessed needs of the individual patient and assures appropriate management

**How to Cite:** American Academy of Pediatric Dentistry. Periodicity of examination, preventive dental services, anticipatory guidance/counseling, and oral treatment for infants, children, and adolescents. The Reference Manual of Pediatric Dentistry. Chicago, Ill.: American Academy of Pediatric Dentistry; 2020:232-42.

of all oral conditions, dental disease, and injuries. <sup>12-18</sup> The early dental visit to establish a dental home provides a foundation upon which a lifetime of preventive education and oral health care can be built. The early establishment of a dental home has the potential to provide more effective and less costly dental care when compared to dental care provided in emergency care facilities or hospitals. <sup>19-23</sup> Anticipatory guidance and counseling are essential components of the dental visit. <sup>2-9,10,19,20,22,24-37</sup>

Collaborative efforts and effective communication between medical and dental homes are essential to prevent oral disease and promote oral and overall health among children. Medical professionals can play an important role in children's oral health by providing primary prevention and coordinated care. Equally, dentists can improve the overall health of children not only by treating dental disease, but also by proactively recognizing child abuse, preventing traumatic injuries through anticipatory guidance, preventing obesity by longitudinal dietary counseling, and monitoring of weight status.<sup>28</sup> In addition, dentists can have an important role in assessing immunization status and developmental milestones for potential delays, as well as making appropriate referral for further neurodevelopmental evaluations and therapeutic services.<sup>29</sup> The unique opportunity that dentists have to help address overall health issues strengthens as children get older since frecuency of well child medical visits decreases at the same time the frecuency of dental recall visits increases. Research shows that children aged six- to 12-years are, on average, four times more likely to visit a dentist than a pediatrician. 30,31

#### Recommendations

This document addresses periodicity and general principles of examination, preventive dental services, anticipatory guidance/counseling, and oral treatment for children who have no contributory medical conditions and are developing normally. Accurate, comprehensive, and up-to-date medical, dental, and

#### **ABBREVIATIONS**

**AAPD:** American Academy Pediatric Dentistry. **ECC:** Early childhood caries. **SHCN:** Special health care needs.

social histories are necessary for correct diagnosis and effective treatment planning. Recommendations may be modified to meet the unique requirements of patients with special health care needs (**SHCN**).<sup>32</sup>

#### Clinical oral examination

The first examination is recommended at the time of the eruption of the first tooth and no later than 12 months of age. <sup>2,19,20,22</sup> The developing dentition and occlusion should be monitored throughout eruption at regular clinical examinations. <sup>27</sup> Evidence-based prevention and early detection and management of caries/oral conditions can improve a child's oral and general health, well-being, and school readiness. <sup>5,24,33-36</sup> It has been reported that the number and cost of dental procedures among high-risk children is less for those seen at an earlier age versus later, confirming the fact that the sooner a child is seen by a dentist, the less treatment needs they are likely to have in the future. <sup>37</sup> On the other hand, delayed diagnosis of dental disease can result in exacerbated problems which lead to more extensive and costly care. <sup>8,33,38-41</sup> Early diagnosis of developing malocclusions may allow for timely therapeutic intervention. <sup>9,27</sup>

Components of a comprehensive oral examination include assessment of:

- general health/growth.
- pain.
- extraoral soft tissues.
- temporomandibular joints.
- intraoral soft tissues.
- oral hygiene and periodontal health.
- intraoral hard tissues.
- developing occlusion.
- caries risk.
- · behavior of child.

Based upon the visual examination, the dentist may employ additional diagnostic aids (e.g., radiographs, photographs, pulp vitality testing, laboratory tests, study casts). 8,13,42-44

The interval of examination should be based on the child's individual needs or risk status/susceptibility to disease; some patients may require examination and preventive services at more or less frequent intervals, based upon historical, clinical, and radiographic findings. 4,7,8,16,18,25,45-48 Caries and its sequelae are among the most prevalent health problems facing infants, children, and adolescents in America.<sup>49</sup> Caries lesions are cumulative and progressive and, in the primary dentition, are highly predictive of caries occurring in the permanent dentition.<sup>6,50</sup> Reevaluation and reinforcement of preventive activities contribute to improved instruction for the caregiver of the child or adolescent, continuity of evaluation of the patient's health status, and repetitive exposure to dental procedures, potentially allaying anxiety and fear for the apprehensive child or adolescent.<sup>51</sup> Individuals with SHCN may require individualized preventive and treatment strategies that take into consideration the unique needs and disabilities of the patient.32

#### Caries-risk assessment

Risk assessment is a key element of contemporary preventive care for infants, children, adolescents, and persons with SHCN. It should be carried out as soon as the first primary teeth erupt and be reassessed periodically by dental and medical providers.<sup>6,25</sup> Its goal is to prevent disease by (1) identifying children at high risk for caries, (2) developing individualized preventive measures and caries management, as well as (3) aiding the practitioner in determining appropriate periodicity of services. 25,52,53 Given that the etiology of dental caries is multifactorial and complex, current caries-risk assessment models entail a combination of factors including diet, fluoride exposure, host susceptibility, and microflora analysis and consideration of how these factors interact with social, cultural, and behavioral factors. More comprehensive models that include social, political, psychological, and environmental determinants of health also are available. 54-57 Caries risk assessment forms and caries management protocols are available and aim to simplify and clarify the process. 25,58,59

Sufficient evidence demonstrates certain groups of children at greater risk for development of early childhood caries (ECC) would benefit from infant oral health care. 24,33,60-64 Infants and young children have unique caries-risk factors such as ongoing establishment of oral flora and host defense systems, susceptibility of newly erupted teeth, and development of dietary habits. Because the etiology of ECC is multifactorial and significantly influenced by health behaviors,65 preventive messages for expectant parents and parents of very young children should target factors known to place children at a higher risk for developing caries (e.g., early Mutans streptococci transmssion, poor oral hygiene habits, nighttime feeding, high sugar consumption frequency). 24,33,57,66 Motivational problems may develop when parents/patients are not interested in changing behaviors or feel that the changes require excessive effort. Therefore, it is important that health care professionals utilize preventive approaches based on psychological and behavioral strategies. Moreover, they should be sensitive to how they can effectively communicate their recommendations so that parents/patients can perceive their recommendations as behaviors worth pursuing. Two examples of effective motivational approaches used for caries prevention that share similar psychological philosophies are motivational interviewing and self-determination theory. 67-73

Studies consistently have reported caries experience in the primary dentition as a predictor of future caries. 74 Early school-aged children are at a transitional phase from primary to mixed dentition. These children face challenges such as unsupervised toothbrushing and increased consumption of cariogenic foods and beverages while at school, placing them at a higher risk for developing caries. 75-77 Therefore, special attention should be given to school-aged children regarding their oral hygiene and dietary practices.

Adolescence can be a time of heightened caries activity due to an increased number of tooth surfaces in the permanent dentition and intake of cariogenic substances, as well as low priority for oral hygiene procedures. 9.55,56 Risk assessment can assure preventive care (e.g., water fluoridation, professional and home-use fluoride and antimicrobial agents, frequency of dental visits) is tailored to each individual's needs and direct resources to those for whom preventive interventions provide the greatest benefit. Because a child's risk for developing dental disease can change over time due to changes in habits (e.g., diet, home care), oral microflora, or physical condition, risk assessment must be documented and repeated regularly and frequently to maximize effectiveness. 11,25

#### Prophylaxis and professional topical fluoride treatment

The interval for frequency of professional preventive services is based upon assessed risk for caries and periodontal disease. 3,4,7,8,10,11,25,58,59,60 Prophylaxis aids in plaque, stain, and calculus removal, as well as in educating the patient on oral hygiene techniques and facilitating the clinical examination. 10 Gingivitis, which is nearly universal in children and adolescents, usually responds to thorough removal of bacterial deposits and improved oral hygiene. 47,79,80 Hormonal fluctuations, including those occurring during the onset of puberty, can modify the gingival inflammatory response to dental plaque. 47,48,81 Children can develop any of the several forms of periodontitis, with aggressive periodontitis occurring more commonly in children and adolescents than adults. 47,48,80

Children who exhibit higher risk of developing caries and/ or periodontal disease would benefit from recall appointments at greater frequency than every six months (e.g., every three months). 3,4,8,10,11,25,59 This allows increased professional fluoride therapy application and improvement of oral health by demonstrating proper oral hygiene techniques, in addition to microbial monitoring, antimicrobial therapy reapplication, and reevaluating behavioral changes for effectiveness. 3,10,48,59,82-84 An individualized preventive plan increases the probability of good oral health by demonstrating proper oral hygiene methods/ techniques and removing plaque, stain, and calculus. 4,48,84

Fluoride contributes to the prevention, inhibition, and reversal of caries. 85-87 Professional topical fluoride treatments should be based on caries risk assessment. 19,25,86,89 Plaque and pellicle are not a barrier to fluoride uptake in enamel. 10 Consequently, there is no evidence of a difference in caries rates or fluoride uptake in patients who receive rubber cup prophylaxis or a tooth-brush prophylaxis before fluoride treatment. 88,89 Precautionary measures should be taken to prevent swallowing of any professionally-applied topical fluoride. Children at high caries risk should receive greater frequency of professional fluoride applications (e.g., every three months). 85,89-92 Ideally, this would occur as part of a comprehensive preventive program in a dental home. 19

#### Fluoride supplementation

The AAPD encourages optimal fluoride exposure for every child, recognizing fluoride in the community water supplies as the most beneficial and cost-effective preventive intervention.<sup>85</sup>

Fluoride supplementation should be considered for children at moderate to high caries risk when fluoride exposure is not optimal.<sup>85</sup> Determination of dietary fluoride sources (e.g., drinking water, toothpaste, foods, beverages) before prescribing supplements is required and can help reduce intake of excess fluoride.<sup>85</sup> In addition, supplementation should be in accordance with the guidelines recommended by the AAPD<sup>85</sup> and the American Dental Association<sup>93,94</sup>.

## Radiographic assessment

Radiographs are a valuable adjunct in the oral health care of infants, children, and adolescents to diagnose and monitor oral diseases and evaluate dentoalveolar trauma, as well as monitor dentofacial development and the progress of therapy. Timing of initial radiographic examination should not be based on the patient's age, but upon each child's individual circumstances. The need for dental radiographs can be determined only after consideration of the patient's medical and dental histories, completion of a thorough clinical examination, and assessment of the patient's vulnerability to environmental factors that affect oral health. Every effort must be made to minimize the patient's radiation exposure by applying good radiological practices (e.g., use of protective aprons and thyroid collars, when appropriate) and by following the as low as reasonably achievable (ALARA principle).

#### Anticipatory guidance/counseling

Anticipatory guidance is the process of providing practical and developmentally-appropriate information about children's health to prepare parents for significant physical, emotional, and psychological milestones. <sup>2,9,19,20,95,96</sup> Individualized discussion and counseling should be an integral part of each visit. Topics to be included are oral/dental development and growth, speech/language development, nonnutritive habits, diet and nutrition, injury prevention, tobacco product use, substance use/abuse, intraoral/perioral piercing, and oral jewelry/accessories. <sup>2,9,15,19,27,95-102,213,214</sup>

Anticipatory guidance regarding the characteristics of a normal healthy oral cavity should occur during infant oral health visits and throughout follow-up dental visits. This allows parents to measure against any changes such as, but not limited to, growth delays, traumatic injuries, and poor oral hygiene or presence of caries lesions. Tooth development and chronology of eruption can help parents better understand the implications of delayed or accelerated tooth emergence and the role of fluorides in newly erupted teeth that may be at higher risk of developing caries, especially during the posteruption maturation process. 95 Assessment of developmental milestones (e.g., fine/gross motor skills, language, social interactions) is crucial for early recognition of potential delays and appropriate referral to therapeutic services.<sup>29</sup> Speech and language are integral components of a child's early development.101 Abnormal delays in speech and language production can be recognized early with referral made to address these concerns. Communication and coordination of appliance therapy with a speech and language professional can assist in the timely treatment of speech disorders. <sup>101</sup>

Oral habits (e.g., nonnutritive sucking: digital and pacifier habits; bruxism; tongue thrust swallow and abnormal tongue position; self-injurious/self-mutilating behavior) may apply forces to teeth and dentoalveolar structures. Although early use of pacifiers and digit sucking are considered normal, habits of sufficient frequency, intensity, and duration can contribute to deleterious changes in occlusion and facial development.<sup>27</sup> It is important to discuss the need for early pacifier and digit sucking, then the need to wean from the habits before malocclusion or skeletal dysplasias occur.<sup>27</sup> Early dental visits provide an opportunity to encourage parents to help their children stop sucking habits by age three years or younger. For schoolaged children and adolescent patients, counseling regarding any existing habits (e.g., fingernail biting, clenching, bruxism) is appropriate.<sup>27</sup> Parents should be provided with information regarding the potential immediate and long-term effects on the craniofacial complex and dentition from a habit. If treatment is indicated, it can include patient/parent counseling, behavior modification techniques, appliance therapy, or referral to other providers including, but not limited to, orthodontists, psychologists, or otolaryngologists.<sup>27</sup>

Oral hygiene counseling involves the parent and patient. Initially, oral hygiene is the responsibility of the parent. As the child develops, home care is performed jointly by parent and child. When a child demonstrates the understanding and ability to perform personal hygiene techniques, the health care professional should counsel the child. The effectiveness of home care should be monitored at every visit and includes a discussion on the consistency of daily oral hygiene preventive activities, including adequate fluoride exposure.<sup>3,4,9,25,85,103</sup>

The development of dietary habits and childhood food preferences appears to be established early and may affect the oral health as well as general health and well-being of a child. 104 The establishment of a dental home no later than 12 months of age allows dietary and nutrition counseling to occur early. This helps parents to develop proper oral health habits early in their child's life, rather than trying to change established unhealthy habits later. During infancy, counseling should focus on breastfeeding, bottle or no-spill cup usage, concerns with nighttime feedings, frequency of in-between meal consumption of sugar-sweetened beverages (e.g., sweetened milk, 100 percent juice, soft drinks, fruit drinks, sports drinks) and snacks, as well as special diets.26 Excess consumption of carbohydrates, fats, and sodium contribute to poor systemic health. 105-107 Dietary analysis and the role of dietary choices on oral health, malnutrition, and obesity should be addressed through nutritional and preventive oral health counseling at periodic visits.<sup>26,108</sup> The U.S. Departments of Health and Human Services and Agriculture provide dietary guidelines every five years to help Americans two years of age and older make healthy choices to help prevent chronic diseases and guidance for parents and their children and promote a healthy diet.109

Traumatic dental injuries that occur in preschool, schoolage children, and young adults comprise five percent of all injuries for which treatment is sought. 110 Facial trauma that results in fractured, displaced, or lost teeth can have significant negative functional, esthetic, and psychological effects on children. 111 Practitioners should provide age-appropriate injury prevention counseling for orofacial trauma. 15,96 Initially, discussions would include advice regarding play objects, pacifiers, car seats, and electrical cords. As motor coordination develops and the child grows older, the parent/patient should be counseled on additional safety and preventive measures, including use of athletic mouthguards for sporting activities. Dental injuries could have improved outcomes not only if the public were aware of first-aid measures and the need to seek immediate treatment, but also if the injured child had access to emergency care at all times. Caregivers report that, even though their children had a dental home, they have experienced barriers to care when referred outside of the dental home for emergency services. 112 Barriers faced by caregivers include availability of providers and clinics for delivery of emergency care and the distance one must travel for treatment. Therefore, it is important that all primary care providers inform parents about ways to access emergency care for dental injuries and provide telephone numbers to access a dentist, including for after-hours emergency care. 113

Smoking and smokeless tobacco use almost always are initiated and established in adolescence. 114-116 In 2016, 7.2 percent of middle school students and 20.2 percent of high school students reported current tobacco product use. 117 The most common tobacco products used by middle school and high school students were reported to be e-cigarettes, cigarettes, cigars, smokeless tobacco, hookahs, pipe tobacco, and bidis (unfiltered cigarettes from India).117 E-cigarette use rose from 1.5 percent to 16.0 percent among high school students and from 0.6 percent to 5.3 percent among middle school students from 2011 to 2015.117 During this time period, children may be exposed to opportunities to experiment with other substances that negatively impact their health and well-being. Practitioners should provide education regarding the serious health consequences of tobacco use and exposure to second hand smoke. 97,117 The practitioner may need to obtain information regarding tobacco use and alcohol/ drug abuse confidentially from an adolescent patient. 9,100 When tobacco or substance abuse has been identified, practitioners should provide brief interventions for encouragement, support, and positive reinforcement for avoiding substance use. 97,100 If indicated, dental practitioners should provide referral to primary care providers or behavioral-health/addiction specialists for assessment and/or treatment of substance use disorders. 100

Complications from intraoral/perioral piercings can range from pain, infection, and tooth fracture to life-threatening conditions of bleeding, edema, and airway obstruction. <sup>99</sup> Education regarding pathologic conditions and sequelae associated with piercings should be initiated for the preteen

child/parent and reinforced during subsequent periodic visits. The AAPD strongly opposes the practice of piercing intraoral and perioral tissues and use of jewelry on intraoral and perioral tissues due to the potential for pathological conditions and sequelae associated with these practices.<sup>99</sup>

#### Treatment of dental disease/injury

Health care providers who diagnose oral disease or trauma should either provide therapy or refer the patient to an appropriately-trained individual for treatment. 118 Immediate intervention is necessary to prevent further dental destruction, as well as more widespread health problems. Postponed treatment can result in exacerbated problems that may lead to the need for more extensive care. 22,34,35,40 Early intervention could result in savings of health care dollars for individuals, community health care programs, and third-party payors. 21,29,30,34

## Treatment of developing malocclusion

Guidance of eruption and development of the primary, mixed, and permanent dentitions is an integral component of comprehensive oral health care for all pediatric dental patients.<sup>27</sup> Dentists have the responsibility to recognize, diagnose, and manage or refer abnormalities in the developing dentition as dictated by the complexity of the problem and the individual clinician's training, knowledge, and experience.118 Early diagnosis and successful treatment of developing malocclusions can have both short-term and long-term benefits, while achieving the goals of occlusal harmony and function and dentofacial esthestics. 104-108 Early treatment is beneficial for many patients, but is not indicated for every patient. When there is a reasonable indication that an oral habit will result in unfavorable sequelae in the developing permanent dentition, any treatment must be appropriate for the child's development, comprehension, and ability to cooperate. Use of an appliance is indicated only when the child wants to stop the habit and would benefit from a reminder.<sup>27</sup> At each stage of occlusal development, the objectives of intervention/ treatment include: (1) reversing adverse growth, (2) preventing dental and skeletal disharmonies, (3) improving esthetics of the smile, (4) improving self-image, and (5) improving the occlusion.27

#### **Sealants**

A 2016 systematic review concluded sealants are effective in preventing and arresting pit-and-fissure occlusal caries lesions of primary and permanent molars in children and adolescents and can minimize the progression of noncavitated occlusal caries lesions. 120 They are indicated for primary and permanent teeth with pits and fissures that are predisposed to plaque retention. 121 At-risk pits and fissures should be sealed as soon as possible. Because caries risk may increase at any time during a patient's life due to changes in habits (e.g., dietary, home care), oral microflora, or physical condition, unsealed teeth subsequently might benefit from sealant application.<sup>122</sup> The need for sealant placement should be reassessed at periodic

preventive care appointments. Sealants should be monitored and repaired or replaced as needed. 121-123

#### Third molars

Panoramic or periapical radiographic assessment is indicated during late adolescence to assess the presence, position, and development of third molars. 45,46 A decision to remove or retain third molars should be made before the middle of the third decade. 124,125 Impacted third molars are potentially pathologic. Pathologic conditions generally are more common with an increase in age. Evaluation and treatment may require removal, exposure, and/or repositioning. In selected cases, long-term clinical and radiographic monitoring may be needed. Treatment should be provided before pathologic conditions adversely affect the patient's oral and/or systemic health. 119,124,125 Consideration should be given to removal when there is a high probability of disease or pathology and/ or the risks associated with early removal are less than the risks of later removal. 14,119,125 Postoperative complications for removal of impacted third molars are low when performed at an early age. 126 A Cochrane review in 2012 reported there was no difference in late lower incisor crowding with removal or retention of asymptomatic impacted third molars. 127

#### Referral for regular and periodic dental care

As adolescent patients approach the age of majority, it is important to educate the patient and parent on the value of transitioning to a dentist who is knowledgeable in adult oral health care. At the time agreed upon by the patient, parent, and pediatric dentist, the patient should be referred to a specific practitioner in an environment sensitive to the adolescent's individual needs. 9,128 Until the new dental home is established, the patient should maintain a relationship with the current care provider and have access to emergency services. For the patient with SHCN, in cases where it is not possible or desired to transition to another practitioner, the dental home can remain with the pediatric dentist and appropriate referrals for specialized dental care should be recommended when needed. 128 Proper communication and records transfer allow for consistent and continuous care for the patient.42

# Recommendations by age

#### Six to 12 months

- 1. Complete the clinical oral examination with adjunctive diagnostic tools (e.g., radiographs as determined by child's history, clinical findings, and susceptibility to oral disease) to assess oral growth and development, pathology, and/or injuries; provide diagnosis.
- 2. Complete a caries risk assessment.
- 3. Provide oral hygiene counseling for parents, including the implications of the oral health of the caregiver.
- Clean teeth and remove supra- and sub-gingival stains or deposits as indicated.

- Assess the child's systemic and topical fluoride status (including type of infant formula used, if any, and exposure to fluoridated toothpaste) and provide counseling regarding fluoride.
- Assess appropriateness of feeding practices, including bottle and breast-feeding, and provide counseling as indicated; provide dietary counseling related to oral health.
- Provide age-appropriate injury prevention counseling for orofacial trauma.
- 8. Provide counseling for nonnutritive oral habits (e.g., digit, pacifiers).
- 9. Provide required treatment and/or appropriate referral for any oral diseases or injuries.
- 10. Provide anticipatory guidance.
- 11. Assess overall growth and development, and make appropriate referral to therapeutic services if needed.
- 12. Consult with the child's physician as needed.
- 13. Determine the interval for periodic reevaluation.

#### 12 to 24 months

- Repeat the procedures for ages six to 12 months every six months or as indicated by the child's individual needs or risk status/susceptibility to disease.
- 2. Assess appropriateness of feeding practices (including bottle, breast-feeding, and no-spill training cups) and provide counseling as indicated.
- 3. Review patient's fluoride status and provide parental counseling.
- 4. Provide topical fluoride treatments every six months or as indicated by the child's individual needs or risk status/susceptibility to disease.

#### Two to six years

- 1. Repeat the procedures for 12 to 24 months every six months or as indicated by the child's individual needs or risk status/susceptibility to disease. Provide ageappropriate oral hygiene instructions.
- 2. Scale and clean the teeth every six months or as indicated by individual patient's needs.
- 3. Provide pit and fissure sealants for caries-susceptible anterior and posterior primary and permanent teeth.
- 4. Provide counseling and services (e.g., mouthguards) as needed for orofacial trauma prevention.
- 5. Provide assessment/treatment or referral of developing malocclusion as indicated by individual patient's needs.
- 6. Provide required treatment and/or appropriate referral for any oral diseases, habits, or injuries as indicated.
- 7. Assess speech and language development and provide appropriate referral as indicated.

#### Six to 12 years

1. Repeat the procedures for ages two to six years every six months or as indicated by child's individual needs.

- Provide substance abuse counseling (e.g., smoking, smokeless tobacco) and/or referral to primary care providers or behavioral health/addiction specialists if indicated.
- 3. Provide counseling on intraoral/perioral piercing.

#### 12 years and older

- 1. Repeat the procedures for ages six to 12 years every six months or as indicated by the child's individual needs or risk status/susceptibility to disease.
- During late adolescence, assess the presence, position, and development of third molars, giving consideration to removal when there is a high probability of disease or pathology and/or the risks associated with early removal are less than the risks of later removal.
- 3. At an age determined by patient, parent, and pediatric dentist, refer the patient to a general dentist for continuing oral care.

#### References

- 1. U.S. Department of Health and Human Services. Office of the Surgeon General. A national call to action to promote oral health. Rockville, Md.: U.S. Department of Health and Human Services, Public Health Service, National Institutes of Health, National Institute of Dental and Craniofacial Research; 2003. Available at: "https://www.ncbi.nlm.nih.gov/books/NBK47472/". Accessed July 25, 2018.
- 2. American Academy of Pediatric Dentistry. Perinatal and infant oral health care. Pediatr Dent 2018;40(6):216-20.
- 3. Pienihakkinen K, Jokela J, Alanen P. Risk-based early prevention in comparison with routine prevention of dental caries: A 7-year follow-up of a controlled clinical trial; clinical and economic results. BMC Oral Health 2005;5(2):1-5
- Beil HA, Rozier RG. Primary health care providers' advice for a dental checkup and dental use in children. Pediatrics 2010;126(2):435-41.
- 5. Fontana M. Noninvasive caries risk-based management in private practice settings may lead to reduced caries experience over time. J Evid Based Dent Pract 2016;16 (4):239-42.
- 6. Fontana M, González-Cabezas C. The clinical, environmental, and behavioral factors that foster early childhood caries: Evidence for caries risk assessment. Pediatr Dent 2015;37(3):217-25.
- 7. Patel S, Bay C, Glick M. A systematic review of dental recall intervals and incidence of dental caries. J Am Dent Assoc 2010;141(5):527-39.
- 8. Pahel BT, Rozier RG, Stearns SC, Quiñonez RB. Effectiveness of preventive dental treatments by physicians for young Medicaid enrollees. Pediatrics 2011;127(3): 682-9.
- 9. American Academy of Pediatric Dentistry. Adolescent oral health care. Pediatr Dent 2018;40(6):221-8.

- 10. American Academy of Pediatric Dentistry. Policy on the role of dental prophylaxis in pediatric dentistry. Pediatr Dent 2018;40(6):47-8.
- 11. Ramos-Gomez FJ, Crystal YO, Ng MW, Crall JJ, Featherstone JD. Pediatric dental care: Prevention and management protocols based on caries risk assessment. J Calif Dent Assoc 2010;38(10):746-61.
- 12. American Academy of Pediatric Dentistry. Pediatric restorative dentistry. Pediatr Dent 2018;40(6):330-42.
- 13. American Academy of Pediatric Dentistry. Acquired temporomandibular disorders in infants, children, and adolescents. Pediatr Dent 2018;40(6):366-72.
- 14. American Academy of Pediatric Dentistry. Management considerations for pediatric oral surgery and oral pathology. Pediatr Dent 2018;40(6):373-82.
- 15. American Academy of Pediatric Dentistry. Policy on prevention of sports-related orofacial injuries. Pediatr Dent 2018;40(6):86-91.
- 16. Diangelis AJ, Andreasen JO, Ebeleseder KA, et al. International Association of Dental Traumatology Guidelines for the Management of Traumatic Dental Injuries: 1. Fractures and luxations of permanent teeth. Dent Traumatol 2012;28(1):2-12.
- 17. Andersson L, Andreasen JO, Day P, et al. International Association of Dental Traumatology Guidelines for the Management of Traumatic Dental Injuries: 2. Avulsion of permanent teeth. Dent Traumatol 2012;28(2):88-96.
- 18. Malmgren B, Andreasen JO, Flores MT, et al. International Association of Dental Traumatology Guidelines for the Management of Traumatic Injuries: 3. Injuries in the primary dentition. Dent Traumatol 2012;28(3):174-82.
- 19. American Academy of Pediatric Dentistry. Policy on the dental home. Pediatr Dent 2018;40(6):29-30.
- 20. American Academy of Pediatrics. Maintaining and improving the oral health of young children. Pediatrics 2014;134(6):1224-9.
- 21. American Academy of Pediatrics Council on Children with Disabilities. Care coordination: Integrating health and related systems of care for children with special health care needs. Pediatrics 2005;116(5):1238-44.
- 22. Berg JH, Stapleton FB. Physician and dentist: New initiatives to jointly mitigate early childhood oral disease. Clin Pediatr 2012;51(6):531-7.
- 23. Kempe A, Beaty B, Englund BP, et al. Quality of care and use of the medical home in a state-funded capitated primary care plan for low-income children. Pediatrics 2000; 105(5):1020-8.
- 24. American Academy of Pediatric Dentistry. Policy on early childhood caries (ECC): Classifications, consequences, and preventive strategies. Pediatr Dent 2018;40(6):60-2.
- 25. American Academy of Pediatric Dentistry. Caries risk assessment and management for infants, children, and adolescents. Pediatr Dent 2018;40(6):205-12.
- 26. American Academy of Pediatric Dentistry. Policy on dietary recommendations for infants, children, and adolescents. Pediatr Dent 2018;40(6):65-7.

- 27. American Academy of Pediatric Dentistry. Management of the developing dentition and occlusion in pediatric dentistry. Pediatr Dent 2018;40(6):352-65.
- 28. Tseng R, Vann WF Jr, Perrin EM. Addressing childhood overweight and obesity in the dental office: Rationale and practical guidelines. Pediatr Dent 2010;32(5):417-23.
- 29. Scharf RJ, Scharf GJ, Stroustrup A. Developmental milestones. Pediatr Rev 2016;37(1):25-37.
- 30. Brown E Jr. Children's Dental Visits and Expenses, United States, 2003. Statistical Brief #117. March, 2006. Agency for Healthcare Research and Quality, Rockville, Md. Available at: "http://meps.ahrq.gov/mepsweb/data\_files/publications/st117/stat117.shtml". Accessed June 22, 2018. (Archived by WebCite® at: "http:www.webcitation.org/70MIED887")
- 31. Selden TM. Compliance with well-child visit recommendations: Evidence from the Medical Expenditure Panel Survey, 2000-2002. Pediatrics 2016;118(6):e1766-78.
- 32. American Academy of Pediatric Dentistry. Management of dental patients with special health care needs. Pediatr Dent 2018;40(6):237-42.
- 33. American Academy of Pediatric Dentistry. Policy on early childhood caries (ECC): Unique challenges and treatment options. Pediatr Dent 2018;40(6):63-4.
- 34. Clarke M, Locker D, Berall G, Pencharz P, Kenny DJ, Judd P. Malnourishment in a population of young children with severe early childhood caries. Pediatr Dent 2006;28(3):254-9.
- 35. Dye BA, Shenkin JD, Ogden CL, Marshall TA, Levy SM, Kanellis MJ. The relationship between healthful eating practices and dental caries in children ages 2-5 years in the United States, 1988-1994. J Am Dent Assoc 2004; 135(1):55-6.
- 36. Jackson SL, Vann WF, Kotch J, Pahel BT, Lee JY. Impact of poor oral health on children's school attendance and performance. Amer J Publ Health 2011;10(10):1900-6.
- 37. Nowak AJ, Casamassimo PS, Scott J, Moulton R. Do early dental visits reduce treatment and treatment costs for children? Pediatr Dent 2014;36(7):489-93.
- 38. Davis EE, Deinard AS, Maiga EW. Doctor, my tooth hurts: The costs of incomplete dental care in the emergency room. J Pub Health Dent 2010;70(3):205-10.
- 39. Kobayashi M, Chi D, Coldwell SE, Domoto P, Milgrom P. The effectiveness and estimated costs of the access to baby and child dentistry programs in Washington State. J Am Dent Assoc 2005;136(9):1257-63.
- 40. Lee JY, Bouwens TJ, Savage MF, Vann WF Jr. Examining the cost-effectiveness of early dental visits. Pediatr Dent 2006;28(2):102-5, discussion 192-8.
- 41. American Academy of Pediatrics. Early childhood caries in indigenous communities. Pediatr Dent 2011;127(6): 1190-8.
- 42. American Academy of Pediatric Dentistry. Record-keeping. Pediatr Dent 2018;40(6):401-8.

- 43. Dean JA. Examination of the mouth and other relevant structures. In: McDonald and Avery's Dentistry for the Child and Adolescent. 10th ed. St. Louis, Mo.: Elsevier; 2016:1-16.
- 44. Fontana M. Patient evaluation and risk assessment. In: Little JW, Falace DA, Miller CS, Rhodus, NL eds. Dental Management of the Medically Compromised Patient. 8th ed. St. Louis, Mo.: Elsevier; 2018:2-17.
- 45. American Academy of Pediatric Dentistry. Prescribing dental radiographs for infants, children, adolescents, and individuals with special health care needs. Pediatr Dent 2018;40(6):213-5.
- 46. American Dental Association. Dental radiographic examinations: Recommendations for patient selection and limiting radiation exposure. Available at: "https://www.ada.org/~/media/ADA/Member%20Center/FIles/Dental\_Radiographic\_Examinations\_2012.pdf". Accessed June 13, 2018. (Archived by WebCite® at: "http:www.webcitation.org/70MIED887")
- 47. Califano JV, Research Science and Therapy Committee American Academy of Periodontology. Periodontal diseases of children and adolescents. J Periodontol 2003; 74(11):1696-704.
- 48. Clerehugh V. Periodontal diseases in children and adolescents. British Dental J 2008;204(8):469-71.
- 49. Dye BA, Tan S, Smith V, et al. Trends in oral health status. United States, 1988-1984 and 1999-2004. Vital Health Stat ll 2007;248:1-92.
- 50. Tagliaferro EP, Pereina AC, Meneghin MDC, Ambrosono GBM. Assessment of dental caries prediction in a seven-year longitudinal study. J Pub Health Dent 2006;66 (3):169-73.
- 51. American Academy of Pediatric Dentistry. Behavior guidance for the pediatric dental patient. Pediatr Dent 2018;40(6):254-67.
- 52. Crall JJ, Quiñonez RB, Zandona AF. Caries risk assessment: Rationale, uses, tools, and state of development. In: Berg JH, Slayton RL, eds. Early Childhood Oral Health, 2nd ed. Hoboken, N.J.: John Wiley & Sons, Inc.; 2016:193-220.
- 53. Fontana M, Zero DT. Assessing patients' caries risk. J Am Dent Assoc 2006;137(9):1231-9.
- 54. American Academy of Pediatric Dentistry. Policy on social determinants of children's oral health and health disparities. Pediatr Dent 2018;40(6):23-6.
- 55. Fisher-Owens SA, Gansky SA, Platt LJ, et al. Influences on children's oral health: A conceptual model. Pediatrics 2007;120(3):e510-20.
- 56. Lee JY, Divaris K. The ethical imperative of addressing oral health disparities: A unifying framework. J Dent Res 2014;93(3):224-30.
- 57. Seow KW. Environmental, maternal, and child factors which contribute to early childhood caries: A unifying conceptual model. Int J Paediatr Dent 2012;22(3): 157-68.

- 58. Domejean S, White JM, Featherstone JD. Validation of the CDA CAMBRA caries risk assessment: A six year retrospective study. J Calif Dent Assoc 2011;39(10): 709-15.
- 59. Ramos-Gomez F, Ng MW. Into the future: Keeping healthy teeth caries free: Pediatric CAMBRA protocols. J Calif Dent Assoc 2011;39(10):723-33.
- 60. Harris R, Nicoll AD, Adair PM, Pine CM. Risk factors for dental caries in young children: A systematic review of the literature. Community Dent Health 2004;21 (suppl):71-85.
- 61. Ramos-Gomez FJ. A model for community-based pediatric oral health: Implementation of an infant oral care program. Int J Dent 2014;2014:156821.
- 62. Southward LH, Robertson A, Edelstein BL. Oral health of young children in Mississippi Delta child care centers. A second look at early childhood caries risk assessment. J Public Health Dent 2008;68(4):188-95.
- 63. Nunn ME, Dietrich T, Singh HK, Henshaw MM, Kressin NR. Prevalence of early childhood caries among very young urban Boston children compared with U.S. children. J Public Health Dent 2009;69(3):156-62.
- 64. Weber-Gasparoni K, Kanellis MJ, Qian F. Iowa's public health-based infant oral health program: A decade of experience. J Dent Educ 2010;74(4):363-71.
- 65. Albino J, Tiwari T. Preventing childhood caries: A review of recent behavioral research. J Dent Res 2016;95(1): 35-42
- 66. Plutzer K, Keirse MJ. Incidence and prevention of early childhood caries in one- and two-parent families. Child Care Health Dev 2011;37(1):5-10.
- 67. Halvari AEM, Halvari H, Bjørnebekk G, Deci EL. Self-determined motivational predictors of increases in dental behaviors, decreases in dental plaque, and improvement in oral health: A randomized clinical trial. Health Psychol 2012;31(6):777-88.
- 68. Harrison RL, Veronneau J, Leroux B. Effectiveness of maternal counseling in reducing caries in Cree children. J Dent Res 2012;91(11):1032-7.
- 69. Ismail AI, Ondersma S, Jedele JM, Little RJ, Lepkowski JM. Evaluation of a brief tailored motivational intervention to prevent early childhood caries. Community Dent Oral Epidemiol 2011;39(5):433-48.
- 70. Miller WR, Rollnick S. Meeting in the middle: Motivational interviewing and self-determination theory. Int J Behav Nutr Phys Act 2012;2(9):25.
- 71. Riedy C, Weinstein P, Manci L, et al. Dental attendance among low-income women and their children following a brief motivational counseling intervention: A community randomized trial. Soc Sci Med 2015;144:9-18.
- 72. Weber-Gasparoni K, Reeve J, Ghosheh N, et al. An effective psychoeducational intervention for early childhood caries prevention: Part I. Pediatr Dent 2013; 35(3):241-6.

References continued on the next page.

- 73. Weber-Gasparoni K, Warren JJ, Reeve J, et al. An effective psychoeducational intervention for early childhood caries prevention: Part II. Pediatr Dent 2013;35(3):247-51.
- 74. Mejàre I, Axelsson S, Dahlén D, et al. Caries risk-assessment: A systematic review. Acta Odontol Scand 2014;72(2):81-91.
- 75. American Academy of Pediatric Dentistry. Policy on snacks and beverages sold in schools. Pediatr Dent 2018; 40(6):68-9.
- 76. Marshall TA, Levy SM, Broffitt B, et al. Dental caries and beverage consumption in young children. Pediatrics 2003;112(3Pt1):e184-e191.
- 77. Chankanka O, Marshall TA, Levy SM, et al. Mixed dentition cavitated caries incidence and dietary intake frequencies. Pediatr Dent 2011;33(3):233-40.
- 78. Warren JJ, Van Buren JM, Levy SM, et al. Dental caries clusters among adolescents. Community Dent Oral Epidemiol 2017;45(6):538-44.
- 79. American Academy of Periodontology Research Science and Therapy Committee. Treatment of plaque-induced gingivitis, chronic periodontitis, and other clinical conditions. J Periodontol 2001;72(12):1790-800. Erratum in J Periodontol 2003;74(10):1568.
- 80. American Academy of Periodontology. Comprehensive periodontal therapy: A statement by the American Academy of Periodontology. J Periodontol 2011;82(7):943-9.
- 81. American Academy of Pediatric Dentistry. Oral health care for the pregnant adolescent. Pediatr Dent 2018;40 (6):229-36.
- 82. Anderson MH, Shi W. A probiotic approach to caries management. Pediatr Dent 2006;28(2):151-3.
- 83. Featherstone JDB. Caries prevention and reversal based on the caries balance. Pediatr Dent 2006;28(2):128-32.
- 84. Clerehugh V, Tugnait A. Periodontal diseases in children and adolescents: 2. Management. Dent Update 2001;28 (6):274-81.
- 85. American Academy of Pediatric Dentistry. Fluoride therapy. Pediatr Dent 2018;40(6):250-3.
- Adair SM. Evidence-based use of fluoride in contemporary pediatric dental practice. Pediatr Dent 2006;28
  (2):133-42.
- 87. Tinanoff N. Use of fluoride. In: Early Childhood Oral Health. Berg JH, Slayton RL, eds. Hoboken, N.J.: John Wiley & Sons, Inc.; 2016:104-19.
- 88. Azarpazhooh A, Main PA. Efficacy of dental prophylaxis (rubber-cup) for the prevention of caries and gingivitis: A systematic review of the literature. Brit Dent J 2009; 207(7):E14.
- 89. Weyant RJ, Tracy SL, Anselmo TT, et al. Topical fluoride for caries prevention: Executive summary of the updated clinical recommendations and supporting systemic review. J Amer Dent Assoc 2013;144(11):1279-91.
- 90. Featherstone JD, Adair SM, Anderson MH, et al. Caries management by risk assessment: Consensus statement, April 2002. J Calif Dent Assoc 2003;331(3):257-69.

- 91. Axelsson S, Söder B, Norderam G, et al. Effect of combined caries-preventive methods: A systematic review of controlled clinical trials. Acta Odontol Scand 2004;62 (3):163-9.
- 92. Källestål C. The effect of five years' implementation of caries-preventive methods in Swedish high-risk adolescents. Caries Res 2005;39(1):20-6.
- 93. American Dental Association Council on Scientific Affairs. Professionally-applied topical fluoride: Evidence-based clinical recommendations. J Am Dent Assoc 2006; 137(8):1151-9.
- 94. Rozier RG, Adair, S, Graham F, et al. Evidence-based clinical recommendations on the prescription of dietary fluoride supplements for caries prevention. J Am Dent Assoc 2010;141(12):1480-9.
- 95. Casamassimo PS, Nowak AJ. Anticipatory guidance. In: Berg JH, Slayton RL, eds. Early Childhood Oral Health, 2nd ed. Hoboken, N.J.: John Wiley & Sons, Inc.; 2016: 169-92.
- 96. Sigurdsson A. Evidence-based review of prevention of dental injuries. Pediatr Dent 2013;35(2):184-90.
- 97. American Academy of Pediatric Dentistry. Policy on tobacco use. Pediatr Dent 2018;40(6):70-4.
- 98. American Academy of Pediatric Dentistry. Policy on electronic cigarettes. Pediatr Dent 2018;40(6):75-7.
- 99. American Academy of Pediatric Dentistry. Policy on intraoral/perioral piercing and oral jewelry/accessories. Pediatr Dent 2018;40(6):84-5.
- 100. American Academy of Pediatric Dentistry. Policy on substance abuse in adolescent dental patients. Pediatr Dent 2018;40(6):78-81.
- 101. American Speech-Language-Hearing Association. Available at: "http://www.asha.org/public/speech/development/chart/". Accessed June 22, 2018. (Archived by WebCite® at: "http:www.webcitation.org/70MIZettj")
- 102. Lewis CW, Grossman DC, Domoto PK, Deyo RA. The role of the pediatrician in the oral health of children: A national survey. Pediatrics 2000;106(6):E84.
- 103. American Academy of Pediatric Dentistry. Policy on use of fluoride. Pediatr Dent 2018;40(6):49-50.
- 104. Kranz S, Smiciklas-Wright H, Francis LA. Diet quality, added sugar, and dietary fiber intakes in American pre-schoolers. Pediatr Dent 2006;28(2):164-71.
- 105. Drewnowski A. The cost of U.S. foods as related to their nutritive value. Am J Clin Nutr 2010;92(5):1181-8.
- 106. Ervin RB, Kit BK, Carroll MD, Ogden CL. Consumption of added sugar among U.S. children and adolescents, 2005-2008. NCHS Data Brief 2012;3(87):1-8.
- 107. Mobley C, Marshall TA, Milgrom P, Coldwell SE. The contribution of dietary factors to dental caries and disparities in caries. Acad Pediatr 2009;9(6):410-4.
- 108. U.S. Department of Agriculture. Center for Nutrition Policy and Promotion. USDA Food Patterns, 2015. Available at: "http://www.cnpp.usda.gov/USDAFoodPatterns". Accessed June 22, 2018. (Archived by WebCite® at: "http://www.webcitation.org/70MIretpl")

- 109. U.S. Department of Health and Human Services, U.S. Department of Agriculture. 2015–2020 Dietary Guidelines for Americans, 8th ed. Washington, D.C.: U.S. Department of Health and Human Services and U.S. Department of Agriculture; 2016.
- 110. Andreasen JO, Andreasen FM, Andersson L. Textbook and Color Atlas of Traumatic Injuries to the Teeth, 4th ed. Oxford, UK: Wiley-Blackwell; 2007.
- 111. Lee JY, Divaris K. Hidden consequences of dental trauma: The social and psychological effects. Pediatr Dent 2009;31(2):96-101.
- 112. Meyer BD, Lee JY, Lampiris LN, Mihas P, Vossers S, Divaris K. "They told me to take him somewhere else": Caregivers' experiences seeking emergency dental care for their children. Pediatr Dent 2017;39(3):209-14.
- 113. American Academy of Pediatric Dentistry. Policy on emergency oral care for infants, children, adolescents, and individuals with special health care needs. Pediatr Dent 2018;40(6):46.
- 114. American Lung Association. Stop Smoking. Available at: "http://www.lung.org/stop-smoking/". Accessed June 22, 2018. (Archived by WebCite® at: "http://www.webcitation.org/71PFNafLe")
- 115. Albert DA, Severson HH, Andrews JA. Tobacco use by adolescents: The role of the oral health professional in evidence-based cessation program. Pediatr Dent 2006; 28(2):177-87.
- 116. U.S. Department of Health and Human Services. Preventing Tobacco Use Among Youth and Young Adults: A Report of the Surgeon General. Atlanta, Ga.: U.S. Department of Health and Human Services, Centers for Disease Control and Prevention, Office on Smoking and Health; 2012. Available at: "http://www.cdc.gov/tobacco/data\_statistics/sgr/2012/index.htm". Accessed June 22, 2018. (Archived by WebCite® at: "http:www.webcitation.org/70MmL8Mxp")
- 117. Centers for Disease Control and Prevention. Tobacco use among middle and high school students United States, 2011-2016. MMWR Morb Mortal Wkly Rep 2017;66(23):597-736. Erratum in MMWR Morb Mortal Wkly Rep 2017;66(23):765.
- 118. American Academy of Pediatric Dentistry. Policy on ethical responsibility in the oral health management of infants, children, adolescents, and individuals with special health care needs. Pediatr Dent 2018;40(6):142-3.

- 119. Dean JA. Managing the developing occlusion. In: Mc-Donald and Avery's Dentistry for the Child and Adolescent. St. Louis, Mo.: Elsevier Co.; 2016:415-78.
- 120. Wright JT, Tampi MP, Graham L, et al. Sealants for preventing and arresting pit-and-fissure occlusal caries in primary and permanent molars. Pediatr Dent 2016;38 (4):282-308. Erratum in Pediatr Dent 2017;39(2):100.
- 121. Beauchamp J, Caufield PW, Crall JJ, et al. Evidence-based clinical recommendations for the use of pit-and-fissure sealants. J Am Dent Assoc 2008;139(3):257-67.
- 122. Sasa I, Donly KJ. Dental sealants: A review of the materials. Calif Dent Assoc J 2010;38(10):730-4.
- 123. American Academy of Pediatric Dentistry. Policy on third-party reimbursement of fees related to dental sealants. Pediatr Dent 2018;40(6):122-3.
- 124. Lieblich SE, Dym H, Fenton D. Dentoalveolar surgery. J Oral Maxillofac Surg 2017;75(8):250-73.
- 125. American Association of Oral and Maxillofacial Surgeons. Advocacy white paper on third molar teeth (2016). Available at: "https://www.aaoms.org/docs/govt\_affairs/advocacy\_white\_papers/management\_third\_molar\_white\_paper.pdf". Accessed June 22, 2018. (Archived by WebCite® at: "http://www.webcitation.org/70MmPeb9T")
- 126. Blondeau F, Daniel NG. Extraction of impacted mandibular third molars: postoperative complications and their risk factors. J Can Dent Assoc 2007;73(4):325. Available at: "http://www.cda-adc.ca/jcda/vol-73/issue-4/325.html". (Archived by WebCite® at: "http://www.webcitation.org/71PH0J2ds")
- 127. Mettes TD, Ghaeminia H, Nienhuijs ME, Perry J, van deer Sanden WJ, Plasschaert A. Surgical removal versus retention for the management of asymptomatic impacted wisdom teeth. Cochrane Database Syst Rev 2012;13(6): CD003879.
- 128. American Academy of Pediatric Dentistry. Policy on transitioning from a pediatric-centered to an adult-centered dental home for individuals with special health care needs. Pediatr Dent 2018;40(6):131-4.

#### FORM CMS-416: ANNUAL EPSDT PARTICIPATION REPORT CENTERS for MEDICARE & MEDICAID SERVICES **Fiscal** State Code <u>Year</u> Age Group Totals <1 1-2 3-5 6-9 10-14 15-18 19-20 CN: 0 1a. Total individuals MN: 0 eligible for EPSDT Total: 0 0 CN: 1b. Total Individuals eligible for MN: 0 **EPSDT for 90 Continous Days** 0 Total: 0 CN: 0 1c. Total Individuals Eligible under 0 MN: a CHIP Medicaid Expansion Total: 0 0 0 0 0 0 0 2a. State Periodicity Schedule 2b. Number of Years in Age Group 2 2c. Annualized State Periodicity Schedule 0.00 0.00 0.00 0.00 0.00 0.00 0.00 CN: 0 3a. Total Months of MN: 0 Eligibility Total: 0 0 CN: 0.00 0.00 0.00 0.00 0.00 0.00 0.00 0.00 3b. Average Period of MN: 0.00 0.00 0.00 0.00 0.00 0.00 0.00 0.00 Eligibility Total: 0.00 0.00 0.00 0.00 0.00 0.00 0.00 0.00 CN: 0.00 0.00 0.00 0.00 0.00 0.00 0.00 4. Expected Number of MN: 0.00 0.00 0.00 0.00 0.00 0.00 0.00 Screenings per Eligible Total: 0.00 0.00 0.00 0.00 0.00 0.00 0.00 CN: 0 0 0 0 0 0 **Expected Number of** MN: 0 0 0 0 0 0 0 0 Screenings Total: 0 0 0 0 0 CN: 0 **Total Screens** MN: 0 Received Total: 0 0 0 0 0 CN: 0.00 0.00 0.00 0.00 0.00 0.00 0.00 0.00 7. SCREENING RATIO MN: 0.00 0.00 0.00 0.00 0.00 0.00 0.00 0.00 Total: 0.00 0.00 0.00 0.00 0.00 0.00 0.00 0.00

0

0

0

0

0

0

0

0

0

0

8. Total Eligibles Who

Should Receive at Least
One Initial or Periodic Screen

CN:

MN:

Total:

0

0

#### FORM CMS-416: ANNUAL EPSDT PARTICIPATION REPORT CENTERS for MEDICARE & MEDICAID SERVICES **Fiscal** State Code <u>Year</u> Age Group Totals <1 1-2 3-5 6-9 10-14 15-18 19-20 9. Total Eligibles Receiving at least CN: 0 MN: One Initial or Periodic 0 Screen Total: 0 0 CN: 0.00 0.00 0.00 0.00 0.00 0.00 0.00 0.00 10. PARTICIPANT RATIO MN: 0.00 0.00 0.00 0.00 0.00 0.00 0.00 0.00 Total: 0.00 0.00 0.00 0.00 0.00 0.00 0.00 0.00 CN: 0 11. Total Eligibles Referred for MN: 0 Corrective Treatment Total: 0 CN: 0 12a. Total Eligibles Receiving MN: 0 Any Dental Services Total: 0 0 CN: 0 12b. Total Eligibles Receiving MN: 0 Preventive Dental Services Total: 0 CN: 0 12c. Total Eligibles Receiving MN: 0 **Dental Treatment Services** Total: 0 CN: 0 12d. Total Eligibles Receiving a MN: 0 Sealant on a Permanent Molar Total: 0 CN: 0 12e. Total Eligibles Reciving Dental MN: 0 Diagnostic Services Total: 0 0 CN: 12f. Total Eligibles Receiving Oral MN: 0 Health Services provided by a Non-Dentist Provider Total: CN: 0 12g. Total Eligibles Reciving Any 0 MN: Dental Or Oral Health Service Total: 0

0

13. Total Eligibles Enrolled in

14. Total Number of Screening

**Blood Lead Tests** 

Managed Care

CN:

MN:

Total:

CN:

MN:

Total:

0

0

0

0

0

0







# **Early and Periodic Screening, Diagnosis and Treatment (EPSDT)**

The EPSDT Program offers free comprehensive and preventive services to all Puerto Rico Government Health Plan beneficiaries under twenty-one (21) years old, enrolled in the Medicaid Program. This Program is designed to identify children with actual or potential health problems in order to screen, diagnose and treat the problem(s) before they become permanent, lifelong disabilities. Please talk to your provider to learn more about preventive services and to schedule an appointment. The EPSDT Program includes:

# **Screening Services**

- Comprehensive Health and Developmental History
- Comprehensive Physical Exam
- Appropriate Immunizations (According to the Advisory Committee of Immunization Practices and the Puerto Rico Health Department)
- Laboratory Test, including lead toxicity screening
- Health Education (Anticipatory guidance that includes child development, healthy lifestyle and accident and disease prevention)

#### **Vision Services**



The purpose of vision test is to identify possible vision problems. Once a vision problem is identified, the child or adolescent should receive

additional evaluations and the necessary treatment, including eyeglasses.

#### **Dental Services**

Oral health is important for your overall health. At minimum, dental services include relief of pain and infections, reconstruction and maintenance. Dental services should not be limited to emergency services.

# **Hearing Services**

The purpose of hearing test is to identify possible hearing problems. If a hearing problem is identified the child or adolescent should receive additional



evaluation and necessary treatment, including hearing aids.

# **Diagnostic**

Diagnostic tests are essential test need to diagnose certain conditions. If during a screening test, further evaluation is needed the child or adolescent should receive a diagnostic test without delay, including referrals and follow-up appointments.

#### **Treatment**

Treatment for medically needed services will be provided to control, correct or reduce health problems identified in children or adolescents.

#### **Periodicity Schedule**

For detailed information related to periodic screening, vision and hearing services, please refer to the Preventive Services Guide available in the benefits section of our webpage at www.firstmedicalvital.com or visit one of our Service Offices to request a free copy.

# **Telemedicine**

If you require the services remotely, you can validate with your Primary Medical Group or contact the Customer Service Department.

If you need information on how to access preventive services, please contact our Customer Service Department at 1-844-347-7800 or TTY at 1-844-347-7805.

Reference: www.medicaid.gov/medicaid/benefits/epsdt/index.html



Approved: 12/20/2021









# Detección Temprana y Periódica, Diagnóstico y Tratamiento (EPSDT)

El Programa EPSDT ofrece servicios gratuitos de salud integral y servicios preventivos a todos los beneficiarios del Plan de Salud del Gobierno de Puerto Rico menores de veintiún (21) años, inscritos en el Programa de Medicaid. Este Programa está diseñado para identificar niños con problemas de salud actuales o potenciales, para detectar, diagnosticar y tratar los problemas antes de que se conviertan en discapacidades permanentes. Por favor, comuníquese con su proveedor para conocer más acerca de los servicios preventivos y programar una cita. El Programa de EPSDT incluye:

#### Servicios de Detección

- Salud Integral e Historial del Desarrollo
- Examen Físico
- Inmunizaciones Correspondientes (Acorde al Comité Asesor de Practicas de Inmunización y al Departamento de Salud de Puerto Rico)
- Exámenes de Laboratorio, incluyendo la detección de toxicidad de plomo
- Educación en Salud (Guía anticipada que incluye el desarrollo del niño, estilo de vida saludable y prevención de accidentes y enfermedades)

# Servicios para la Visión

El propósito del examen de la vista es para identificar posibles problemas de visión. Una vez que se



identifica un problema de la visión, el niño o adolescente debe recibir una evaluación adicional y el tratamiento necesario,

incluyendo espejuelos.

#### **Servicios Dentales**

La salud oral es importante para la salud en general. Como mínimo, los servicios dentales incluyen manejo del dolor e infecciones, reconstrucción y mantenimiento. Los servicios dentales no deberán limitarse a servicios de emergencia.

#### Servicios de Audición

El propósito de una prueba de audición es para

identificar posibles problemas de audición. Si un problema de audición es identificado, el niño o adolescente debe recibir una



evaluación adicional y el tratamiento necesario, incluyendo audífonos.

# Diagnósticos

Las pruebas de diagnóstico son pruebas esenciales para diagnosticar ciertas condiciones. Si durante una prueba de detección, se necesita una evaluación adicional, el niño o adolescente debe recibir una prueba de diagnóstico sin demora, incluyendo referidos y citas de seguimiento.

#### **Tratamiento**

Se proveerá tratamiento para los servicios médicamente necesarios, para controlar, corregir o reducir los problemas de salud identificados en niños o adolescentes.

#### Calendario de Periodicidad

Para información detallada relacionada a la detección periódica, servicios de visión y audición, por favor, refiérase a la Guía de Servicios Preventivos disponible en la sección de beneficios de nuestra página electrónica www.firstmedicalvital.com o visite una de nuestras Oficinas de Servicios para una copia gratis.

#### Telemedicina

De requerir los servicios de forma remota, puede validar con su Grupo Médico Primario o contactar el Departamento de Servicio al Cliente.

Si usted necesita información en cómo acceder a los servicios preventivos, por favor contacte nuestro Departamento de Servicios al Cliente al 1-844-347-7800 o TTY al 1-844-347-7805. Referencias: www.medicaid.gov/medicaid/benefits/epsdt/index.



